







NeutralPosture
Women Owned Small Business
Price List

# **Contents**

Chair Uses Matrix	
Ordering	
Warranty	3
High Performance	
Back Options/Seat Options/Headrest Options	
Mechanism Options/Arm Options	
1000 Series	6 – 7
2000 Series	8 – 9
5000 Series	10 – 11
6000 Series	12 – 13
8000 Series	14 – 15
Big & Tall	16 – 17
XSM™ Extra Small	18 – 19
Multi-purpose (Conference, Executive, Task)	
Arm Options	20
Mechanism Options	
Balance™	
Balance Ergo™	24 – 25
Balance Ergo™ Stool	
BFF <sup>®</sup>	
Cozi®	
Cozi® Stool	
E·Series™	
Embrace™	
Embrace Ergo™	
N·dure™	
NV <sup>TM</sup>	
ONGO®	
Right Chair®	
Right Chair® Stool	
U4ia®	
U4ia® Stool	
	52 55
Guest Seating	<b>5</b> 4
Dice™	
N·side <sup>™</sup>	
Embrace Guest™	55
Industrial/Healthcare	
AbChair®	56 – 57
Adapta™ Stool	58 – 59
Geo™	
Graphite™	61
Stratus™ Upholstered	62
Stratus™ Urethane	63
N·tune® Seating System	64
Stool Options	65
Workplace Accessories	
Keyboard Trays/Arms	66
Workplace Accessories	
General Info	60 60
General Information	
ESD Order Form	
Customer's Own Material (COM) Form	
GSA	12-13
Upholstery Options	71 _ 75

# **Chair Uses Matrix**

	High Performance	Work/Task	Executive	Conference/ Training Room	Guest	Stools
1000 Series page 6-7	<b>√</b>	<b>√</b>	<b>✓</b>			<b>√</b>
<b>2000 Series</b> page 8 - 9	<b>√</b>	<b>√</b>	<b>√</b>			<b>√</b>
<b>5000 Series</b> page 10 - 11	<b>√</b>	<b>√</b>				<b>√</b>
6000 Series page 12 - 13	<b>√</b>	<b>√</b>	<b>√</b>			
8000 Series page 14 - 15	<b>√</b>	<b>√</b>	<b>√</b>			<b>√</b>
Balance™ page 22-23		<b>√</b>	<b>√</b>	<b>√</b>		
Balance Ergo™ page 24 - 27		<b>√</b>	<b>√</b>	<b>√</b>		<b>√</b>
BFF® page 28-29		<b>√</b>		<b>√</b>		
Big & Tall page 16 - 17	<b>√</b>	<b>√</b>	<b>√</b>			
Cozi® page 30 - 33		<b>√</b>		<b>√</b>		<b>√</b>
Dice™ page 54					<b>√</b>	

√ Standard

## **Chair Uses Matrix**

High Performance	Work/Task	Executive	Conference/ Training Room	Guest	Stools		
	<b>√</b>	<b>√</b>	<b>√</b>		<b>✓</b>	E·Series™ page 34-35	
		<b>√</b>	<b>√</b>			Embrace™ page 36 - 37	
	<b>√</b>	<b>√</b>	<b>√</b>			Embrace Ergo™ page 38 - 39	
				<b>√</b>		Embrace Guest™ page 55	
	<b>√</b>				<b>√</b>	N-dure™ page 40 - 41	
		<b>√</b>	<b>√</b>			<b>NV™</b> page 42 - 43	
				<b>√</b>		N-side™ page 54	
			<b>√</b>	<b>√</b>	<b>√</b>	ONGO® page 44 - 45	
	<b>√</b>	<b>√</b>	<b>√</b>		<b>√</b>	Right Chair® page 46 - 49	
	<b>√</b>	<b>√</b>	<b>√</b>		<b>√</b>	<b>U4ia®</b> page 50 - 53	
<b>√</b>	<b>√</b>	<b>√</b>			<b>✓</b>	XSM™ (Extra Small) page 18 - 19	

## **Ordering**

All orders must be faxed, e-mailed or mailed. Orders must have a contact name and phone number. Orders may not be cancelled without written consent of the corporate office.

### Orders should be sent to:

Neutral Posture, Inc. 3904 N. Texas Avenue Bryan, TX 77803 979.778.0502 (Option 2) 800.446.3746 979.778.0408 FAX E-mail: oe@np-us.com

When an order is received, it is assigned a scheduled ship date. That date is shown on the customer's acknowledgment. Request for changes or cancellations should be made through the Customer Service Department immediately. Any change or cancellation is subject to a 30% fee. All standard discount orders are F.O.B. destination within the forty-eight (48) contiguous states and District of Columbia. For orders shipping outside the fortyeight (48) contiguous states, customer pays shipping from port of embarkation to destination and order will be shipped "best way". Customer will incur additional charges if they choose to specify a freight carrier. Quick Ship lead time is five (5) days for manufacturing of products noted with Quick Ship in the price list for quantities of 25 chairs or less. Standard lead time is 3 - 4 weeks for manufacturing of orders that are not Quick Ship and/or Quick Ship quantities of 26 - 300 units. For larger orders contact the Customer Service Department for lead time.

A 3% of net expedite fee will be charged for orders requiring less than standard lead times. Contact the Customer Service Department for feasibility and authorization.

### **Terms and Conditions**

For all non-rated or new accounts, payment terms are Cash in Advance (C.I.A.) until credit has been approved or rated. Please send full credit information and references and allow time for Credit Department approval.

For all established accounts, payment is due within thirty (30) days from the invoice date. Neutral Posture (NP) reserves the right to change or cancel the terms of sale based on volume, credit rating and/or credit information. Prepayment, whole or in part, may be requested at any time at the discretion of the corporate office.

Past due accounts are subject to a 1.5% late charge, or maximum amount permitted under local law, for each thirty (30) days the outstanding balance remains open after the due date. Withholding of payments based on carrier damages, shortages or other disputes is illegal and subject to charges.

Neutral Posture does not accept credit cards.

### Returns

All merchandise returns must be pre-approved by the corporate office and sent freight prepaid. Contact the Warranty Department, warranty@np-us.com, to receive a Return Merchandise Authorization (RMA) number for any return. RMAs are valid for thirty (30) days and any returned merchandise without a RMA number will be refused.

No deductions from any NP invoices can be made for return merchandise until it is approved by the corporate office. No deductions will be honored until returned goods are processed through our Quality Control Audit.

All returns for cancelled orders must be pre-approved by the corporate office and sent freight prepaid. No returns will be authorized unless our inventory allows it, the parts are in good reusable condition, and it was sold within the last thirty (30) days. Authorized returns will be charged a 30% (20% for GSA) restocking fee, by agreement, to cover handling, inspection, stocking and repackaging.

### **Prices**

Prices are subject to change without notice. Prices in effect at time of shipment prevails in the event of a discrepancy.

### Freight Damage

Upon receipt of shipment, check delivery for shortages or signs of damage. If a problem is discovered, bring it to the driver's attention immediately. If any of the goods called for on the Bill of Lading are shorted or damaged, consignees should not accept them until the carrier makes a notation on the freight bill of the shorted or damaged goods. The more precise your notation, the easier the claim can be resolved. NP's responsibility ceases when the consignee signs the freight delivery receipt as received in good condition. Shipping claims must be made within thirty (30) days of shipment delivery.

### **Warranty Claims**

Repair or replacement of defective parts under warranty will be made through NP at no cost to the customer, except for labor. Freight for products and parts covered under warranty will be covered for the forty-eight (48) contiguous states and the District of Columbia with the method of shipping at NP's discretion. All claims must include the product serial number. NP will have no warranty obligation if the product was subjected to abuse, alteration, misuse, negligence or accident or if the user fails to perform the proper maintenance for the product.

### **Factory Assembly Service**

NP's standard packaging is knocked down, boxed. We offer fully assembled, boxed by customer request. To order fully assembled products please indicate "Ship Fully Assembled" on your purchase order. A charge of \$75 NET per chair will be added to your order for this service and billed by NP invoice. Any additional freight services requested by the customer are the responsibility of the customer and will be invoiced accordingly.

### Shipping

Most NP products include free shipping. Items will be delivered by parcel or prepaid freight to commercial shipping points located within the forty-eight (48) contiguous states and District of Columbia. NP will designate the shipping mode and carrier based on geographical location and best service defined by our logistics department. Even though free shipping does apply to most domestic orders, in some cases accessorial charges may apply for specialized freight services beyond normal pick up, transport, and delivery such as limited access, high security, re-consignment and unusual wait times. Consignee will be responsible for paying accessorial charges relating to their orders. The following list includes, but is not limited to, accessorial fees that will apply to domestic orders.

### Accessorial Charges (NET)

Inside Delivery/Pick Up – per shipment	\$50
Lift Gate Required – per shipment	\$30
Limited Access Delivery – per chair	\$45
Notification/CBD – per shipment	\$35
Residential Delivery – per chair	\$50
Ship Fully Assembled – per chair	\$75
Pre-delivery Notification – per shipment	\$35
Re-delivery/Return Trip – per re-delivery	\$75

### Quick Ship

Quick Ship lead time is five (5) days for products noted with Quick Ship in the price list for quantities of 25 chairs or less. 5 day Quick Ship must be requested on Purchase Order and is not guaranteed until acknowledged by corporate office. Lead times can vary due to fluctuation in production capacity. It is always best to confirm lead time with the Customer Service Department. Standard lead time is 3 - 4 weeks for orders that are not Quick Ship and/or Quick Ship quantities of 26 - 300 units. For larger orders contact the Customer Service Department for lead time.

A 3% of net expedite fee will be charged for orders requiring less than standard lead times. Less than standard lead time is clarified as less than 5 days for Quick Ship models/quantities or less than 3 - 4 weeks on non Quick Ship models. Customer to contact NP Customer Service Department prior to submitting the order to confirm expediting is available for their specific order.

### Storage Fee

Any changes made by the customer to postpone the delivery date on orders which have already gone into production, will be charged a storage fee. This fee will be applied to both partially and fully built orders. NP will advise of fee prior to applying charge.

## Lifetime Single Shift Warranty

### Effective January 2013

All Neutral Posture seating and accessories are warranted to the original purchaser to be free from defects in workmanship and materials under normal use for the product's lifetime. Normal use is defined as wear which occurs in an office environment during the course of a normal single-shift usage workday (8 hours per day/5 days per week).

This lifetime warranty shall be for all lines and components except as noted: accessories, chair controls, arms and plastic components are warranted for ten (10) years; inflatable lumbar is warranted for five (5) years; the ONGO® is warranted for three (3) years; upholstery is warranted for three (3) years. The upholstery warranty does not include leather, Ultraleather™, NovaSuede®, UltraSuede®, Finesse®, COM or COL.

NP's warranty obligation is limited to the replacement or repair, at NP's discretion, of defective products which have been reported by the original purchaser to be defective in workmanship or material and which are found to be so by NP upon inspection. Defective products shall be returned at the discretion of the corporate office and all returns must be authorized in advance. NP will assume no responsibility for any labor charges.

Freight for products and parts covered under warranty will be covered for the forty-eight (48) contiguous states and the District of Columbia with the method of shipping at NP's discretion.

The user shall be responsible for all maintenance service, which includes: lubricating and cleaning of the product, assembly, adjustment and performing operation checks.

NP will have no warranty obligation if the product was not purchased new from NP, if the product was subjected to abuse, alteration, misuse, negligence or accident or if the user fails to perform the proper maintenance for the product.

The warranty printed above is the only warranty applicable to these products. All other warranties expressed or limited, including but not limited to the implied warranties of merchantability and fitness for a particular purpose are disclaimed.

# Continuous-shift/ Intensive Use Warranty

### Effective January 2013

Certain Neutral Posture seating models, such as the N·dure<sup>™</sup> and Big & Tall Series, come standard with the benefits of the following continuous-shift warranty. Other Neutral Posture products may be warranted for continuous-shift through the purchase of the continuous-shift warranty (\$290 List). The continuous-shift warranty covers all components of the chair for a period of five (5) years from the date of purchase except for upholstery and inflatable lumbar. Only upholstery with a double rub rating of over 1M is warranted for the complete 5-year period. NP products not subject to the terms of our continuous-shift warranty, but used in such an environment (exceeding 8 hours per day/5 days per week), are to be free from defects in workmanship and materials for a period of two (2) years. NP shall have no warranty obligation if the product is subjected to abuse, alteration, misuse, negligence or accident or if the user fails to perform the proper maintenance service for the product. All other terms and conditions of the lifetime single-shift warranty apply.

### Availability:

Big & Tall Series Included in Price N·dure™ Included in Price NP Series \$290 Up Charge

All other chairs Contact Customer Service Department

cs@np-us.com

Always confirm pricing/availability with Customer Service

Department.

## **Back Options**



### 1 Back

- · Not height adjustable
- Mesh back
- Independent lumbar adjustment
- Easily converts to an upholstered back with optional skin



### 6 Back

- Height adjustable
- High back with minimal lateral contour
- Excellent upper & lower back support with inflatable lumbar
- · Tallest, widest backrest
- Good choice for large users



### 2 Back

- · Height adjustable
- · Mesh back
- Independent lumbar adjustment
- Easily converts to an upholstered back with optional skin



### 8 Back

- Height adjustable
- High back with moderate lateral contour
- Excellent upper & lower back support with inflatable lumbar
- Excellent choice for all applications



### 5 Back

- · Height adjustable
- Mid back with minimal lateral contour
- Excellent lower back support with inflatable lumbar
- Small profile
- Good choice for tight areas

## **Seat Options**



### 5 Seat

Medium Seat, Minimal Contour

- 3" thick foam eliminates "bottoming out"
- · Fits widest range of population



### 8 Seat

Large Seat, Minimal Contour

- Large dimension accommodates larger users
- 3" thick foam eliminates "bottoming out"



### 6 Seat

Medium Seat, Moderate Contour

- Contoured seat design
- 3" thick foam & increased surface contact minimize seated pressure
- Arm post notches reduce armrest width by 2"



### 9 Sea

**Large Seat, Deep Contour** 

- Largest contoured seat
- Designed for larger users & to support forward tilt (i.e. neutral posture)
- Maximizes surface contact to disperse seated pressure



### 7 Seat

**Medium Seat, Deep Contour** 

- Most contoured seat design
- Designed to support forward tilt (i.e. neutral posture)
- Maximizes surface contact to disperse seated pressure

## **Headrest Options**



**HE Headrest**Black Vinyl
For mesh back

Height





H4 Headrest Matching Upholstery

- Height
- Depth
- 2 Pivot points





### H5 Headrest Black Faux Leather

For mesh back

- Height
- Depth
- 2 Pivot points



## **Mechanism Options**



### 0 Mechanism

**Multi-function** 

- Center pivot
- Swivel 360°
- · Pneumatic seat height
- Back height (not available on 1000 Series)
- Seat angle
- Seat tension
- · Independent back angle
- Forward tilt-stop
- · Seat slider

## **Arm Options**



### 0 Arm

5-way 360°

- Height, width, depth & pivot adjustable
- 24 positive-lock angle positions in 360° range
- Arm pads slide in & out for additional width adjustment
- Arm pads slide back & forth allowing closest access to work



### 7 Arm

Oversized Fabric/ Leather Arm Pads

- Height, width & pivot adjustable
- Oversized, padded arm pads provide large, extra soft surface
- 22 positive-lock angle positions in 360° range
- 180° rotation alternates long/short end positioning for access to work



### 3 Arm

360° Swivel w/ Oversized Urethane

- Height, width & pivot adjustable
- Oversized arm pads provide large, soft surface
- 22 positive-lock angle positions in 360° range
- 180° rotation alternates long/short end positioning for access to work



## 8 Arm

**Friction Tracker** 

- Pivots on two axes for the largest depth range possible
- Provides the widest range of positioning inward & outward
- Oversized, padded & upholstered arm pads provide large, extra soft surface



### 4 Arm

**Swing** 

- Unique design swings arm down & out of the way
- Height, width & swingdown adjustable
- Excellent for multi-user applications where not all want armrests



## 9 Arm

**Ball Bearing Tracker** 

- Unique design supports the arm "in-task" through full range of motion
- Forearm cuff comfortably supports user's arm weight
- Not recommend for general use
- Exceptional for intensive arm movement tasks



### 6 Arm

**Oversized Black Vinyl Arm Pads** 

- Height, width & pivot adjustable
- Oversized, padded arm pads provide large, extra soft surface
- 22 positive-lock angle positions in 360° range
- 180° rotation alternates long/short end positioning for access to work



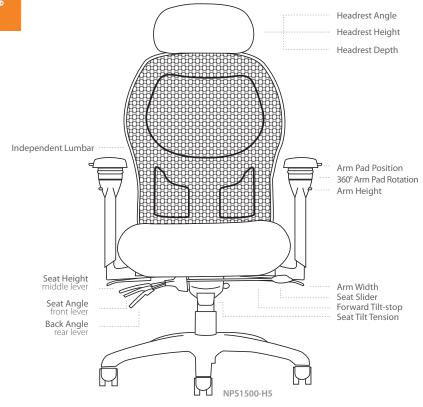
## P Arm

360° Swivel

- · Height, width & pivot adjustable
- 22 positive-lock angle positions in 360° range
- 180° rotation alternates long/short end positioning for access to work



## 1000 Series



## **Features**

- Up to 14 active adjustments
- Mesh backrest
- · Independent lumbar
- Generous foam for optimal comfort
- Convert mesh back to upholstered w/optional skin
- 2 headrest options

## Multi-function Standard Features

CO Carpet Casters

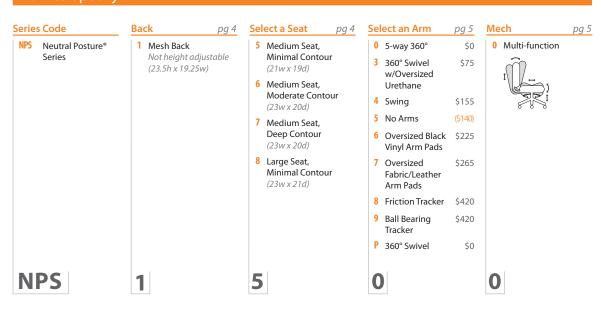
BO 26" Black Base

L2 4" Cylinder

0 5-way 360° Arms

Seat Slider

## How to Specify









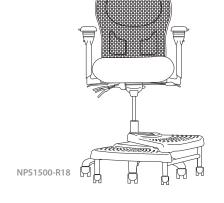


NPS	51500	NPS1600	NPS1700	NPS1800
\$1,1	80	\$1,245	\$1,255	\$1,255
\$1,1	90	\$1,255	\$1,265	\$1,265
\$1,2	40	\$1,305	\$1,315	\$1,315
\$1,2	90	\$1,355	\$1,365	\$1,365
\$1,3	40	\$1,405	\$1,415	\$1,415
\$1,4	90	\$1,555	\$1,565	\$1,565
\$1,8	00	\$1,955	\$1,965	\$1,965



39 x 26 x 26	39 x 26 x 26	39 x 27 x 26	39 x 27 x 26
28 x 26 x 24	28 x 26 x 24	28 x 26 x 24	28 x 26 x 24
56 lbs	56 lbs	61 lbs	61 lbs
66 lbs	66 lbs	71 lbs	71 lbs
21	23	23	23
17.5 – 21.5	18 – 22	19-23	19-23
17 – 19	17.5 – 19.5	17.5 – 19.5	19-21
F3°-R11°	F9°-R6°	F10°-R3°	F5° – R7°
19	19	19	19
21	21	22	21
95° – 114°	100° – 126°	103° – 123°	102° – 109°
3	3	3	3
7-11	7-11	7 – 11	6.5 – 10.5
15.75 – 22.25	15.75 – 22.25	18 – 22.25	18 – 22.25
26	26	26	26
1 yd	1 yd	1 yd	1 yd

Chair (H x W x D) Box (H x W x D) Chair Weight Shipping Weight Seat Width Seat Height Seat Depth Seat Angle Back Width Back Height Back Angle Lumbar Range Arm Height Arm Width Base Diameter COM Yardage



Specs may differ for stools

## Add option code after model NPS1500 -\_\_-

eneral	
CR Cleanroom to Class 100	\$120
CX Coccyx Cutout Only available in Cloud 9™ or Revive™	\$215
F Fring® Footrest Only available on (B0)	\$50
N·dulgent® Memory Foam	\$75
N2 TheraGel™ Memory Foam	\$150
Connexion™ Arm Only available on (5) or (6) seat	\$750

kins not available on Quick Ship	
S1 Grade C or 1	\$95
S2 Grade 2	\$135
SS Ultraleather™	\$250

Casters/Glides	
CO Carpet Casters	\$0
C1 Hard Floor Casters	\$25
C Glides	\$25
G Hard Floor Brake/In	\$185
C4 Hard Floor Brake/Out	\$60
<b>C</b> Chrome Carpet Casters	\$90
Chrome Hard Floor Casters	\$100

25	<b>B6</b> 26" Polished Aluminum	\$140
25	B8 27" Brushed Aluminum	\$140
85	Comes standard with 3" cylinder (L1)	
60	B12 28" Black	\$110
90		
00	Chair Cylinders	
	L1 3" Cylinder	\$0
	2 4" Cylinder	\$0
	3 5" Cylinder	\$0
	Headrests	pg 4
	<b>HE</b> Height Adjustable Black Vinyl	\$60
	H5 Dual Pivot Black Faux Leather	\$280

\$0

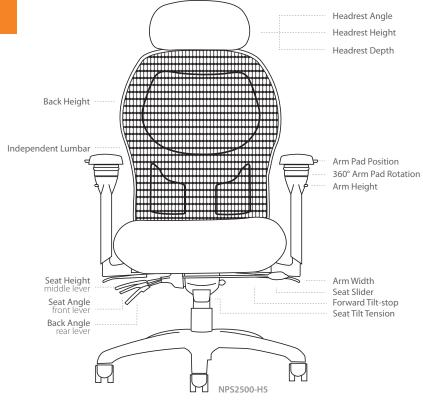
BO 26" Black

Stool Options	
Stool Cylinders	
L4 8" Cylinder	\$55
L5 10" Cylinder	\$55
L7 7" Cylinder	\$55
Footrings for stool cylinders only	
R1 18" Black Plastic	\$60
R2 20" Chrome	\$80
NeXtep® for stool cylinders only	
R8 8" w/Casters	\$185
R10 10" w/Casters	\$185
R18 8"/10" w/Casters	\$295
RW8 Wide 8" w/Casters	\$295
RW10 Wide 10" w/Casters	\$295
Also available w/Glides	

For additional stool options see page 65



## 2000 Series



## **Features**

- Up to 15 active adjustmentsHigh performance mesh backHeight adjustable mesh back
- Independent lumbar
- Generous foam for optimal comfort
- Convert mesh back to upholstered w/optional skin

## Multi-function Standard Features

**Carpet Casters** 

26" Black Base

4" Cylinder

5-way 360° Arms

Seat Slider

NPS Neutral Posture® Series  2 Mesh Back (23.5h x 19.25w)  5 Medium Seat, Minimal Contour (21w x 19d) 6 Medium Seat, Moderate Contour (23w x 20d) 7 Medium Seat, Deep Contour (23w x 20d) 8 Large Seat, Minimal Contour (23w x 21d)  6 O 5-way 360° \$0 Multi-function  7 Medium Seat, Deep Contour (23w x 20d)  8 Large Seat, Minimal Contour (23w x 21d)  8 Friction Tracker P 360° Swivel \$0 Multi-function  0 Multi-function  1 O Multi-function  0 Multi-function  1 O Multi-function  1 O Multi-function  1 O Multi-function	Series Code	Back pg 4	Select a Seat pg 4	Select an Arm pg 5	Mech pg 5
Arm Pads  8 Friction Tracker \$420  9 Ball Bearing \$420  Tracker		2 Mesh Back	<ul> <li>5 Medium Seat, Minimal Contour (21w x 19d)</li> <li>6 Medium Seat, Moderate Contour (23w x 20d)</li> <li>7 Medium Seat, Deep Contour (23w x 20d)</li> <li>8 Large Seat, Minimal Contour</li> </ul>	0         5-way 360°         \$0           3         360° Swivel w/Oversized Urethane         \$75           4         Swing \$155         \$155           5         No Arms (\$140)         \$225           6         Oversized Black Vinyl Arm Pads         \$225           7         Oversized \$265	0 Multi-function
NPS 2 5 0 0				8 FrictionTracker \$420 9 Ball Bearing \$420 Tracker	









NPS2500	NPS2600	NPS2700	NPS2800
\$1,355	\$1,420	\$1,430	\$1,430
\$1,365	\$1,430	\$1,440	\$1,440
\$1,415	\$1,480	\$1,490	\$1,490
\$1,465	\$1,530	\$1,540	\$1,540
\$1,515	\$1,580	\$1,590	\$1,590
\$1,665	\$1,730	\$1,740	\$1,740

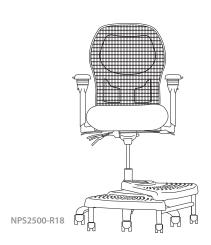
Grade C
Grade 1
Grade 2
Grade 3
Grade 4
Grade 5

Grade 6

39 x 26 x 26	39 x 26 x 26	39 x 27 x 26	39 x 27 x 26
28 x 26 x 24	28 x 26 x 24	28 x 26 x 24	28 x 26 x 24
56 lbs	56 lbs	61 lbs	61 lbs
66 lbs	66 lbs	71 lbs	71 lbs
21	23	23	23
17.5 – 21.5	18-22	19-23	19-23
17 – 19	17.5 – 19.5	17.5 – 19.5	19-21
F3°-R11°	F9°-R6°	F10°-R3°	F5°-R7°
19	19	19	19
21 – 25	21 – 25	22 – 26	21 – 25
95° – 114°	100° – 126°	103° – 123°	102° – 109°
4	4	4	4
7 – 11	7-11	7 – 11	6.5 – 10.5
15.75 – 22.25	15.75 – 22.25	18 – 22.25	18 – 22.25
26	26	26	26
1 yd	1 yd	1 yd	1 yd

Chair (H x W x D) Box (H x W x D) Chair Weight Shipping Weight Seat Width Seat Height Seat Depth Seat Angle Back Width Back Height Back Angle Lumbar Range Arm Height Arm Width Base Diameter COM Yardage

Specs may differ for stools



## Add option code after model NPS2500 -\_\_-\_-

General	
CR Cleanroom to Class 100	\$120
CX Coccyx Cutout  Only available in Cloud 9™  or Revive™	\$215
F Fring® Footrest Only available on (B0)	\$50
N·dulgent® Memory Foam	\$75
N2 TheraGel™ Memory Foam	\$150
<b>Z1</b> Connexion™ Arm Only available on (5) or (6) seat	\$750

Kins not available on Quick Ship	
S1 Grade C or 1	\$95
S2 Grade 2	\$135
S5 Ultraleather™	\$250

Casters/Glides	
CO Carpet Casters	\$0
C1 Hard Floor Casters	\$25
C2 Glides	\$25
3 Hard Floor Brake/In	\$185
4 Hard Floor Brake/Out	\$60
<b>(8</b> Chrome Carpet Casters	\$90
(9 Chrome Hard Floor Casters	\$100

<b>B0</b> 26" Black	\$0
<b>B6</b> 26" Polished Aluminum	\$140
<b>B8 27" Brushed Aluminum</b> Comes standard with 3" cylinder (L1)	\$140
<b>B12</b> 28" Black	\$110
Chair Cylinders	
L1 3" Cylinder	\$0
L2 4" Cylinder	\$0
■ 5" Cylinder	\$0
Headrests	pg 4
HE Height Adjustable  Black Vinyl	\$60
H5 Dual Pivot Black Faux Leather	\$280

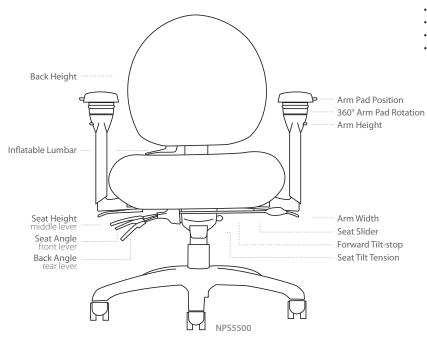
Bases

	_
Stool Options	
Stool Cylinders	
L4 8" Cylinder	\$55
L5 10" Cylinder	\$55
L7 7" Cylinder	\$55
Footrings for stool cylinders only	
R1 18" Black Plastic	\$60
R2 20" Chrome	\$80
NeXtep® for stool cylinders only	
R8 8" w/Casters	\$185
R10 10" w/Casters	\$185
R18 8"/10" w/Casters	\$295
RW8 Wide 8" w/Casters	\$295
RW10 Wide 10" w/Casters	\$295
Also available w/Glides	

For additional stool options see page 65



## 5000 Series



## **Features**

- Up to 12 active adjustments
- Mid back & contoured seat designs
- Passive weight dispersion design
- Generous foam for optimal comfort

## Multi-function Standard Features

**CO** Carpet Casters


BO 26" Black Base

L2 4" Cylinder

0 5-way 360° Arms

Seat Slider

## How to Specify



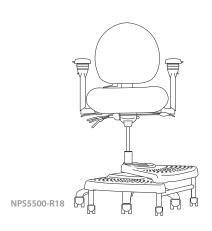




Chair (H x W x D)

34.75 x 26 x 26	34.75 x 26 x 26	34.75 x 27 x 26	34.75 x 27 x 26	34.75 x 27 x 26
28 x 26 x 24				
52.5 lbs	52.5 lbs	57 lbs	57 lbs	57 lbs
62.5 lbs	62.5 lbs	67 lbs	67 lbs	67 lbs
21	23	23	23	25
17.5 – 21.5	18-22	19-23	19-23	19-23
16-18	16.5 – 18.5	17 – 19	17 – 19	19-21
F3°-R11°	F9°-R6°	F10°-R3°	F5° – R7°	F8°-R6°
17.5	17.5	17.5	17.5	17.5
17 – 21	17-21	16-20	17-21	16-20
102° – 122°	107° – 122°	107° – 124°	108° – 128°	102°-118°
4	4	4	4	4
7 – 11	7-11	7 – 11	6.5 – 10.5	6.5 – 10.5
15.75 – 22.25	15.75 – 22.25	18 – 22.25	18 – 22.25	18.5 – 22.25
26	26	26	26	26
2 yd				

Box (H x W x D) Chair Weight Shipping Weight Seat Width Seat Height Seat Depth Seat Angle Back Width Back Height Back Angle Lumbar Range Arm Height Arm Width Base Diameter COM Yardage



Specs may differ for stools

## Add option code after model NPS5500 -\_

General		Finishes	
A Thoracic Support	\$80	Upholstered Back Outer	\$135
CR Cleanroom to Class 100	\$120	Grade C, 1, 2 & 3	
CX Coccyx Cutout  Only available in Cloud $9^{TM}$ or Revive <sup>TM</sup>	\$215	U4 Upholstered Back Outer Grade 4, 5 & 6	\$200
D1 No Inflatable Lumbar	(\$50)	Casters/Glides	
E ESD	\$290	CO Carpet Casters	\$0
For availability contact cs@np-us.com		C1 Hard Floor Casters	\$25
F Fring® Footrest	\$50	C Glides	\$25
Only available on (B0)		G Hard Floor Brake/In	\$185
N·dulgent® Memory Foam	\$125	C4 Hard Floor Brake/Out	\$60
N2 TheraGel™ Memory Foam	\$200	<b>(8</b> Chrome Carpet Casters	\$90
<b>Z1</b> Connexion™ Arm Only available on (5) or (6) seat	\$750	Chrome Hard Floor Casters	\$100

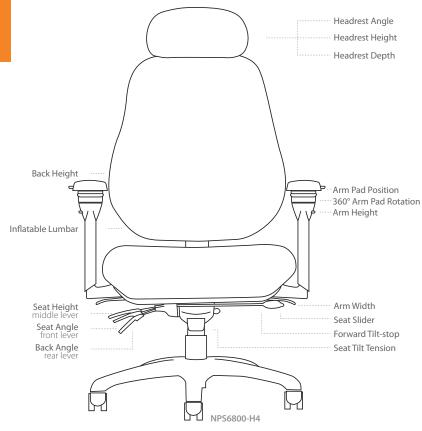
Bases	
BO 26" Black	\$0
<b>B6</b> 26" Polished Aluminum	\$140
B8 27" Brushed Aluminum Comes standard with 3" cylinder (L1)	\$140
B12 28" Black	\$110
Chair Cylinders	
L1 3" Cylinder	\$0
2 4" Cylinder	\$0
L3 5" Cylinder	\$0

Stool Options	
Stool Cylinders	
L4 8" Cylinder	\$55
L5 10" Cylinder	\$55
L7 7" Cylinder	\$55
Footrings for stool cylinders only	
R1 18" Black Plastic	\$60
R2 20" Chrome	\$80
NeXtep® for stool cylinders only	
R8 8" w/Casters	\$185
R10 10" w/Casters	\$185
R18 8"/10" w/Casters	\$295
RW8 Wide 8" w/Casters	\$295
RW10 Wide 10" w/Casters	\$295
Also available w/Glides	

For additional stool options see page 65



## 6000 Series



## **Features**

- Up to 15 active adjustmentsHigh back & contoured seat designs
- Passive weight dispersion design
- Generous foam for optimal comfort
- · Optional headrest

## Multi-function Standard Features

- **Carpet Casters**
- 26" Black Base ВО
- 4" Cylinder
- 5-way 360° Arms
- Seat Slider

Series Code	Back pg 4	Select a Seat pg 4	Select an Arm pg 5	Mech pg 5
NPS Neutral Posture® Series	6 High Back (25h x 22.5w)	<ul> <li>Medium Seat, Minimal Contour (21w x 19d)</li> <li>Medium Seat, Moderate Contour (23w x 20d)</li> </ul>	<ul> <li>5-way 360° \$0</li> <li>3 360° Swivel \$75 w/Oversized Urethane</li> <li>4 Swing \$155</li> </ul>	0 Multi-function
		<ul> <li>Medium Seat, Deep Contour (23w x 20d)</li> <li>Large Seat, Minimal Contour (23w x 21d)</li> <li>Large Seat, Deep Contour (25w x 23d)</li> </ul>	5 No Arms (\$140) 6 Oversized Black \$225 Vinyl Arm Pads 7 Oversized \$265 Fabric/Leather Arm Pads 8 Friction Tracker \$420 Fabric	
NPS	6	8	0	0

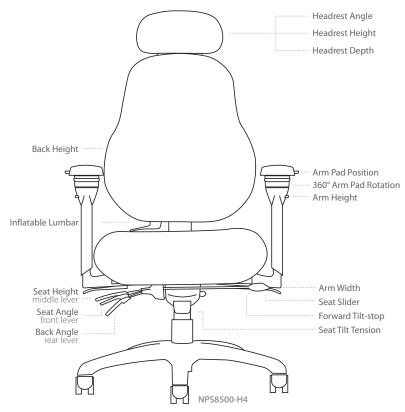


## Add option code after model NPS6800 -\_\_-\_-

General		Finishes		Bases		Cylinders	
A Thoracic Support	\$80	PT Pillow Top	\$860	B0 26" Black	\$0	L1 3" Cylinder	\$0
CR Cleanroom to Class 100	\$120	Only available on (8) seat in Ultraleather™ or leather		B6 26" Polished Aluminum	\$140	2 4" Cylinder	\$0
CX Coccyx Cutout  Only available in Cloud 9™ or  Revive™	\$215	SL Stitched Leather Not available on (7) or (9) seat; Only in Ultraleather™ or leather	\$350	B8 27" Brushed Aluminum Comes standard with 3" cylinder (L1)	\$140	L3 5" Cylinder	\$0
D1 No Inflatable Lumbar	(\$50)	Upholstered Back Outer	\$135	B12 28" Black	\$110	Headrests	pg 4
E ESD	\$290	Grade C, 1, 2 & 3	7155			H4 Dual Pivot	\$280
For availability contact cs@np-us.com		U4 Upholstered Back Outer Grade 4, 5 & 6	\$200			Matching Upholstery	
F Fring® Footrest Only available on (B0)	\$50						
N N·dulgent® Memory Foam	\$125	Casters/Glides					
N2 TheraGel™ Memory Foam	\$200	CO Carpet Casters	\$0				
Z1 Connexion™ Arm	\$750	C1 Hard Floor Casters	\$25				
Only available on (5) or (6) seat		C2 Glides	\$25				
		3 Hard Floor Brake/In	\$185				
		C4 Hard Floor Brake/Out	\$60				
		CR Chrome Carpet Casters	\$90				
		(9 Chrome Hard Floor Casters	\$100				



## 8000 Series



## **Features**

- Up to 15 active adjustments High back & contoured seat designs
- Passive weight dispersion design
- Generous foam for optimal comfort
- · Optional headrest

## Multi-function Standard Features

**Carpet Casters** 

26" Black Base

4" Cylinder

5-way 360° Arms

Seat Slider

Series Code	Back pg 4	Select a Seat pg 4	Select an Arm pg 5	Mech pg 5
NPS Neutral Posture® Series	8 High Back (23.5h x 19.25w)	<ul> <li>Medium Seat, Minimal Contour (21w x 19d)</li> <li>Medium Seat, Moderate Contour (23w x 20d)</li> </ul>	<ul> <li>5-way 360° \$0</li> <li>3 360° Swivel \$75 W/Oversized Urethane</li> <li>4 Swing \$155</li> </ul>	Multi-function
		<ul> <li>Medium Seat, Deep Contour (23w x 20d)</li> <li>Large Seat, Minimal Contour (23w x 21d)</li> <li>Large Seat, Deep Contour (25w x 23d)</li> </ul>	5 No Arms (\$140) 6 Oversized Black Vinyl Arm Pads 7 Oversized \$265 Fabric/Leather Arm Pads 8 Friction Tracker \$420 Tracker P 360° Swivel \$0	
NPS	8	6	0	0





39 x 26 x 26	39 x 26 x 26	39 x 27 x 26	39 x 27 x 26	39 x 27 x 26
28 x 26 x 24	28 x 26 x 24	28 x 26 x 24	28 x 26 x 24	28 x 26 x 24
59.5 lbs	61 lbs	65 lbs	65 lbs	65 lbs
69.5 lbs	71 lbs	75 lbs	75 lbs	75 lbs
21	23	23	23	25
17 – 21	18-22	19-23	19-23	19-23
16-18	16.5 – 18.5	18 – 20	19-21	20 – 22
F3°-R11°	F9°-R6°	F10°-R3°	F5° – R7°	F8°-R6°
19.5	19.5	19.5	19.5	19.5
21.5 – 25.5	21 – 26	22-26	22.5 – 26.5	22 – 26
100° – 119°	100° – 115°	100° – 115°	100° – 121°	100° – 116°
4	4	4	4	4
7-11	7 – 11	7 – 11	6.5 – 10.5	6.5 – 10.5
15.75 – 22.25	15.75 – 22.25	18 – 22.25	18 – 22.25	18.5 – 22.25
26	26	26	26	26
2 yd	2 yd	2 yd	2 yd	2 yd

Chair (H x W x D) Box (H x W x D) Chair Weight Shipping Weight Seat Width Seat Height Seat Depth Seat Angle Back Width Back Height Back Angle Lumbar Range Arm Height Arm Width Base Diameter COM Yardage



Specs may differ for stools

## Add option code after model NPS8600 -\_

**Finishes** 

A Thoracic Support	\$80
CR Cleanroom to Class 100	\$120
CX Coccyx Cutout Only available in Cloud 9™ or Revive™	\$215
D1 No Inflatable Lumbar	(\$50)
<b>E</b> ESD  For availability contact  cs@np-us.com	\$290
F Fring® Footrest Only available on (B0)	\$50
N·dulgent® Memory Foam	\$125
N2 TheraGel™ Memory Foam	\$200
Z1 Connexion™ Arm Only available on (5) or (6) seat	\$750

SI. Stitched Leather Not available on (7) or (9) seat; Only in Ultraleather™ or leather	\$350
Upholstered Back Outer Grade C, 1, 2 & 3	\$135
U4 Upholstered Back Outer Grade 4, 5 & 6	\$200
Casters/Glides	
40	
Corpet Casters	\$0
Co Carpet Casters Control Hard Floor Casters	\$0 \$25
C1 Hard Floor Casters	\$25
<ul><li>C1 Hard Floor Casters</li><li>C2 Glides</li></ul>	\$25 \$25
<ul><li>C1 Hard Floor Casters</li><li>C2 Glides</li><li>C3 Hard Floor Brake/In</li></ul>	\$25 \$25 \$185

Bases	
BO 26" Black	\$0
<b>B6</b> 26" Polished Aluminum	\$140
B8 27" Brushed Aluminum Comes standard with 3" cylinder (L1)	\$140
<b>B12</b> 28" Black	\$110
Cylinders	
L1 3" Cylinder	\$0
2 4" Cylinder	\$0
L3 5" Cylinder	\$0
Headrests	pg 4
H4 Dual Pivot Matching Upholstery	\$280

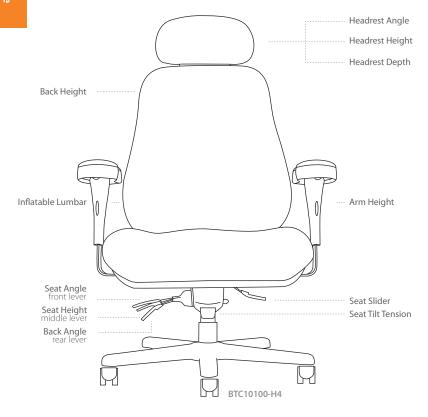
Charl Outings	
Stool Options	
Stool Cylinders	
L4 8" Cylinder	\$55
L5 10" Cylinder	\$55
L7 7" Cylinder	\$55
Footrings for stool cylinders only	
R1 18" Black Plastic	\$60
R2 20" Chrome	\$80
NeXtep® for stool cylinders only	
R8 8" w/Casters	\$185
R10 10" w/Casters	\$185
R18 8"/10" w/Casters	\$295
RW8 Wide 8" w/Casters	\$295
RW10 Wide 10" w/Casters	\$295
Also available w/Glides	

For additional stool options see page 65



# Big & Tall





## **Features**

- Up to 11 active adjustments
- · High back & contoured seat designs
- 24/7 Continuous-shift w/5-year warranty
- Available in both regular & junior sizes
- Supports users up to 500 lbs and/or 7 ft tall
- Optional headrest
- Optional leather pillow top

## Multi-function Standard Features

CO Carpet Casters

**B14** 28" Intensive Use Black Base

L3 5" Cylinder

Oversized Padded Arms

Seat Slider

### How to Specify **Series Code** Select a Back Select a Seat Select an Arm Mech BTC Big & Tall Series High Back Extra Large Seat, Oversized \$0 0 Multi-function Minimal Contour Padded (25h x 22.5w) $(27w \times 21d)$ 10 Extra Large Back 1 Urethane Arm (26h x 24w) 8 Large Seat, Pads Minimal Contour (23w x 21d) 9 Large Seat, Deep Contour (25w x 23d) **BTC**

# Big & Tall





BTC10100	BTC16800	BTC16900
\$2,140	\$2,140	\$2,175
\$2,150	\$2,150	\$2,185
\$2,200	\$2,200	\$2,235
\$2,250	\$2,250	\$2,285
\$2,300	\$2,300	\$2,335
\$2,450	\$2,450	\$2,485

Grade C	
Grade 1	
Grade 2	9
Grade 3	
Grade 4	
Grade 5	
Grade 6	

42 x 35 x 28	41 x 31 x 28	41 x 31 x 28
51 x 36 x 28	51 x 36 x 28	51 x 36 x 28
85 lbs	76 lbs	76 lbs
105 lbs	96 lbs	96 lbs
27	23	25
20-24	19-23	19-23
20-22	19-21	20-23
F1°-R7.5°	F4°-R12°	F1°-R9°
24	22.5	22.5
22-26	22 – 26	24-28
96° – 118°	95° – 112°	97° – 115°
4	4	4
7 – 10	7 – 10	7 – 10
24	21	24
28	28	28
2.5 yd	2.5 yd	2.5 yd

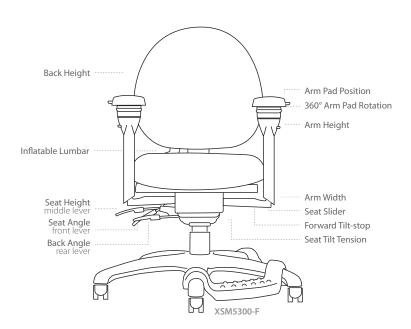
Chair (H x W x D) Box (H x W x D) Chair Weight Shipping Weight Seat Width Seat Height Seat Depth Seat Angle Back Width Back Height Back Angle Lumbar Range Arm Height Arm Width Base Diameter COM Yardage

## Add option code after model BTC10100 -\_\_-\_\_-

General		Finishes		Bases		Headrests	pg 4
A Thoracic Support  CR Cleanroom to Class 100  CX Coccyx Cutout	\$80 \$120 \$215	PT Pillow Top  Only available on (1) & (8)  seat in Canter, Ultraleather™  or leather	\$1,000	B9 28" Chrome B14 28" Intensive Use Black	\$160 \$0	H4 Dual Pivot  Matching Upholstery	\$280
Only available in Cloud 9™ or Revive™	3213	Upholstered Back Outer  Grade C, 1, 2 & 3	\$135	Cylinders L1 3" Cylinder	\$0		
D1 No Inflatable Lumbar  E ESD  For availability contact	(\$50) \$290	U4 Upholstered Back Outer Grade 4, 5 & 6	\$200	L3 5" Cylinder	\$0		
cs@np-us.com  N N·dulgent® Memory Foam	\$125	Casters/Glides	÷0				
N2 TheraGel™ Memory Foam	\$200	<ul><li>Carpet Casters</li><li>Hard Floor Casters</li></ul>	\$0 \$25				
		C2 Glides	\$25				



# Extra Small



## **Features**

- Up to 12 active adjustments
- Petite seat
- Mesh back, mid back or high back
- Passive weight dispersion design
- Generous foam for optimal comfort
  Optional headrest available on 1 or 8 back

## Multi-function Standard Features

**Carpet Casters** 

26" Black Base ВО

4" Cylinder

5-way 360° Arms

Seat Slider

Series Code	Select a Back pg 4	Seat	Select an Arm	pg 5	Mech	pg 5
XSM Extra Small Series	1 Mesh Back Not height adjustable (23.5h x 19.25w) 5 Mid Back (18h x 17.5w) 8 High Back (23.5h x 19.25w)	3 Petite Seat, Minimal Contour (17w x 18d)	<ul> <li>0 5-way 360°</li> <li>3 360° Swivel w/Oversized Urethane</li> <li>5 No Arms</li> <li>6 Oversized Black Vinyl Arm Pads</li> <li>7 Oversized Fabric/Leather</li> </ul>	\$0 \$75 (\$140) \$225 \$265	0 Multi-function	
XSM	8	3	Arm Pads P 360° Swivel	\$0	0	

## XSM™ Extra Small







XSM1300	XSM5300	XSM8300
\$1,245	\$1,290	\$1,420
\$1,255	\$1,300	\$1,430
\$1,305	\$1,350	\$1,480
\$1,355	\$1,400	\$1,530
<b>\$1,355</b> \$1,405	<b>\$1,400</b> \$1,450	<b>\$1,530</b> <b>\$1,580</b>

Grade C	
Grade 1	09
Grade 2	
Grade 3	
Grade 4	
Grade 5	
Grade 6	

39 x 26 x 26	34 x 26 x 26	38 x 26 x 26
24 x 26 x 28	24 x 26 x 28	24 x 26 x 28
52.5 lbs	52 lbs	54.5 lbs
62.5 lbs	62 lbs	64.5 lbs
17	17	17
17.5 – 21	16-20	16-20
16 – 18.5	15 – 18	16 – 19
F4°-R11°	F4°-R11°	F6°-R12°
19	17.5	19.5
23	18-22	22 – 25
95° – 115°	105° – 121°	95° – 111°
3	4	4
7 – 11	7 – 11	7 – 11
13.5 – 18.25	13.5 – 18.25	13.5 – 18.25
26	26	26
1 yd	2 yd	2 yd

Chair (H x W x D) Box (H x W x D) Chair Weight Shipping Weight Seat Width Seat Height Seat Depth Seat Angle Back Width Back Height Back Angle Lumbar Range Arm Height Arm Width Base Diameter COM Yardage



Specs may differ for stools

## Add option code after model XSM8300 -\_\_--

General	
A Thoracic Support	\$80
CR Cleanroom to Class 100	\$120
CX Coccyx Cutout Only available in Cloud 9™ or Revive™	\$215
D1 No Inflatable Lumbar	(\$50)
E ESD  Not available on (1) back For availability contact cs@np-us.com	\$290
F Fring® Footrest Only available on (B0)	\$50
N N-dulgent® Memory Foam	\$125
N2 TheraGel™ Memory Foam	\$200
Finishes	
U Upholstered Back Outer Grade C, 1, 2 & 3	\$135
U4 Upholstered Back Outer	\$200

Only available on (1) back	
S2 Grade 2 Only available on (1) back	\$135
S5 Ultraleather™ Only available on (1) back	\$250
Casters/Glides	
Corpet Casters	\$0
C1 Hard Floor Casters	\$25
C Glides	\$25
3 Hard Floor Brake/In	\$185
(4 Hard Floor Brake/Out	\$60
Chrome Carpet Casters	\$90
Ohrome Hard Floor Casters	\$100

\$95

Skins not available on Quick Ship

S1 Grade C or 1

Bases	
BO 26" Black	\$0
<b>B6</b> 26" Polished Aluminum	\$140
B8 27" Brushed Aluminum Comes standard with 3" cylinder (L1)	\$140
B12 28" Black	\$110
Chair Cylinders	
L1 3" Cylinder	\$0
2 4" Cylinder	\$0
■ 5" Cylinder	\$0
Headrests	pg 4
HE Height Adjustable  Black Vinyl  Only available on (1) back	\$60
H4 Dual Pivot Matching Upholstery Only available on (8) back	\$280
H5 Dual Pivot  Black Faux Leather  Only available on (1) back	\$280

Stool Options	
Stool Cylinders	
L4 8" Cylinder	\$55
L5 10" Cylinder	\$55
L7 7" Cylinder	\$55
Footrings for stool cylinders only	1
R1 18" Black Plastic	\$60
R2 20" Chrome	\$80
NeXtep® for stool cylinders only	
R8 8" w/Casters	\$185
R10 10" w/Casters	\$185
R18 8"/10" w/Casters	\$295
RW8 Wide 8" w/Casters	\$295
RW10 Wide 10" w/Casters	\$295
Also available w/Glides	
For additional stool options se	0 nago 6E



Grade 4, 5 & 6

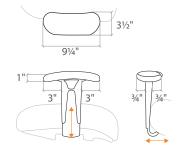
## 0 Arm

4" Adjustable

**AH:** 7.0 – 11.0 **AW:** 17.5 – 21.5 AP: fixed WT: 7 lbs

**Mesh Seat** 

**AH:** 9.0 – 13.0



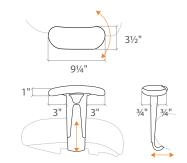
## 1 Arm

4" Adj. w/Pivot

**AH:** 7.0 – 11.0 AW: 17.5 - 21.5 AP: 25° range

WT: 7 lbs

Mesh Seat **AH:** 9.0 – 13.0



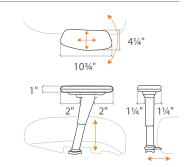
## 2 Arm

**Lateral Sliding** 

**AH:** 7.0 – 11.0 AW: 17.5 - 21.5 AP: 30° range WT: 7 lbs

**Mesh Seat** 

**AH:** 9.0 – 13.0



## Popular Model

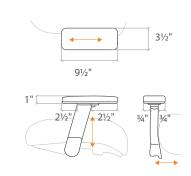
## 3 Arm

3" Adjustable

**AH:** 7.5 - 11.0 AW: 18 - 24 AP: fixed WT: 6 lbs

Mesh Seat

**AH:** 9.5 – 13.0



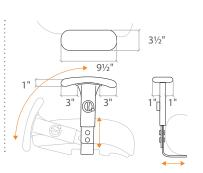
## 4 Arm

Swing

**AH:** 7.0 - 10.0 AW: 17.75 - 22 AP: fixed

WT: 7 lbs

**Mesh Seat AH:** 9.0 - 12.0



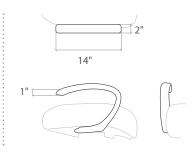
## 6 Arm

C Loop

**AH:** 7.5 AW: 22.5 AP: fixed WT: 5 lbs

Mesh Seat

**AH:** 9.5



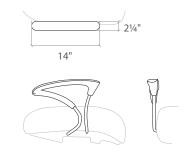
## 7 Arm

**Chrome Loop** 

**AH:** 7.5 AW: 22.25 AP: fixed WT: 5 lbs

**Mesh Seat** 

**AH:** 9.5



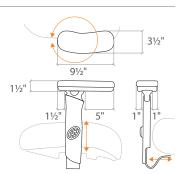
## 8 Arm

360° NP

**AH:** 7.0 - 11.0 AW: 18 - 22 AP: 360° range WT: 7 lbs

Mesh Seat

**AH:** 9.0 – 13.0



## 9 Arm

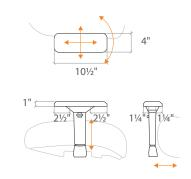
5-way Adj.

**AH:** 7.0 - 10.0 AW: 16.5 - 23.5 AP: 15° range

WT: 6 lbs

**Mesh Seat** 

**AH:** 9.0 – 12.0



AH: Arm Height AW: Arm Width AP: Arm Pivot

WT: Arm Weight

## **Mechanism Options**



## 6 Mechanism

## Multi-tilt

- Swivel 360°
- Pneumatic seat height
- Independent back angle
- Seat tilt tension
- Infinite adjust forward tilt-stop
- · Optional seat slider









Embrace Ergo™



## 2 Mechanism

## **Forward Pivot Synchro**

- Swivel 360°
- Pneumatic seat height
- Seat tilt tension
- · Back to seat tilt, 2:1
- · Anti-kick tilt-lock
- · Optional seat slider



N∙dure™



Right Chair®

















0 Mechanism

## Knee-tilt

- Swivel 360°
- Pneumatic seat height
- Seat tilt tension
- Back to seat tilt, 1:1
- · Rock or lock recline









T Mechanism

## Tilt-swivel

- Swivel 360°
- Pneumatic seat height
- Seat tilt tension
- Back to seat tilt, 1:1





1 Mechanism

Basic



Balance Ergo™ Stool









8 Mechanism

Standard



Balance Ergo™ Stool









9 Mechanism

Deluxe-tilt

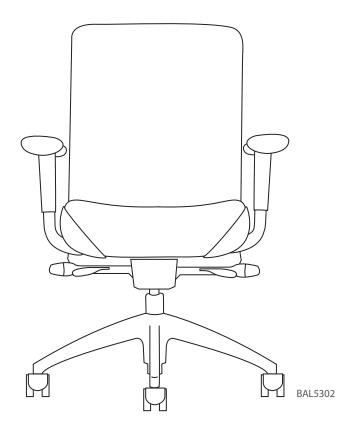


Balance Ergo™









## **Series Code** Back Seat Select an Arm Select a Mech pg 21 5 High Back (25h x 19w) 3 Large Seat (22w x 19d) 0 Pivoting Gelthane \$125 0 Knee-tilt BAL Balance™ Chrome 1 Forward Sliding \$205 Gelthane Pad 5 No Arms \$0 6 C Loop \$75 2 Forward Pivot Synchro 7 Chrome Loop \$75 BAL





BAL5350	BAL5352
\$965	\$1,040
\$975	\$1,050
\$1,025	\$1,100
\$1,075	\$1,150
\$1,125	\$1,200
\$1,410	\$1,485
\$1,510	\$1,585

Grade C	<u> </u>
Grade 1	
Grade 2	
Grade 3	
Grade 4	
${\sf Grade}\ {\sf 5}-({\sf Ultraleather}^{\scriptscriptstyle{\sf TM}})$	
${\bf Grade} \; {\bf 6} - (Madras \; Leather^{{\bf m}})$	

38.75 x 26 x 26	39.5 x 26 x 26	Chair (H x W x D)
34 x 22 x 26	26 x 33.75 x 22	Box (H x W x D)
48.5 lbs	39 lbs	Chair Weight
58.5 lbs	49 lbs	Shipping Weight
22	22	Seat Width
18.5 – 22.5	19.5 – 23.25	Seat Height
17.5	16.5 – 19.5	Seat Depth (optional)
F6°-R15°	F5°-R12°	Seat Angle
18.5	18.5	Back Width
22	22	Back Height
105° – 125°	102° – 125°	Back Angle
NA	NA	Lumbar Range
26	26	Base Diameter
2 yd	2 yd	COM Yardage

All fabrics subject to Neutral Posture approval.

## **Features**

- Up to 11 active adjustments
- Mesh or upholstered back
- Passive weight dispersion design
- Generous foam for optimal comfort

## **Standard Features**

### Staridard i Catures

- (1) Carpet Casters
- **B16** 26" High Crown Black Base
- 5" Cylinder

Knee-tilt

## Forward Pivot Synchro

- (1) Carpet Casters
- B16 26" High Crown Black Base
- 4" Cylinder

## General

## N N-dulgent® \$75 Memory Foam Seat only N2 TheraGel™ Memory \$150 Foam Seat only

Seat Slider
Only available on
(2) mech

## Finishes

U2 Mesh Back

Casters

Add option code after model BAL5302-

\$75

Casters/Glides	
CO Carpet Casters	\$0
C1 Hard Floor Casters	\$25
C2 Glides	\$25
Casters	\$90
<b>9</b> Chrome Hard Floor	\$100

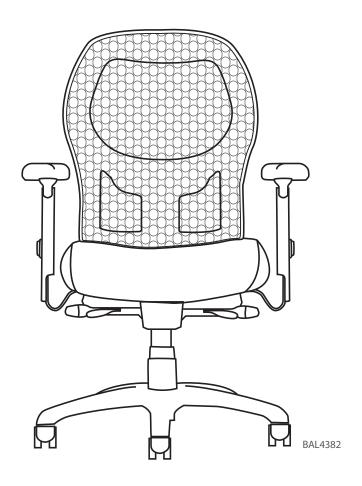
## Bases

BO 26" Black	\$0
<b>B6</b> 26" Polished Aluminum	\$140
<b>B15</b> 26" High Crown Polished Aluminum	\$55
B16 26" High Crown Black	\$0

## Cylinders

L2 4" Cylinder	\$0
L3 5" Cylinder	\$0





Series Code	Back	Seat	Select an Arm pg.	Select a Mech pg 2
<b>BAL</b> Balance Ergo™	4 Mesh Back (23.5h x 19.25w)	3 Large Seat (22w x 19d)	5 No Arms	2 Forward Pivot Synchro
BAL	4	3	8	2



### BAL4352

\$1,465

DITETUSE		
\$920	Grade C	
\$930	Grade 1	Co
\$980	Grade 2	Q <sub>S</sub>
\$1,030	Grade 3	
\$1,080	Grade 4	
\$1.365	Grade 5 $-$ (Ultraleather $^{\text{TM}}$ )	

Grade 6 – (Madras Leather™)

41.5 x 26 x 26	Chair (H x W x D)
24 x 28 x 26	Box (H x W x D)
37.5 lbs	Chair Weight
47.5 lbs	Shipping Weight
22	Seat Width
18 – 22.5	Seat Height
16.5 – 19.5	Seat Depth (optional)
F5° – R15°	Seat Angle
19	Back Width
23	Back Height
92° – 120°	Back Angle
3	Lumbar Range
26	Base Diameter
1 yd	COM Yardage

## Features

## • Up to 13 active adjustments

- Mesh back
- Passive weight dispersion design
- Generous foam for optimal comfort

## **Standard Features**

- Carpet Casters
  B0 26" Black Base
  - 5" Cylinder

\$7!
\$150
\$75

# Skins not available on Quick Ship 51 Grade C or 1 \$95

S2	Grade 2	\$135
S5	Ultraleather™	\$250

## Casters/Glides

Add option code after model BAL4382 -\_\_-\_

CO Carpet Casters	\$0
C1 Hard Floor Casters	\$25
C Glides	\$25
Chrome Carpet Casters	\$90
Chrome Hard Floor Casters	\$100

### . . . . .

<b>BO</b> 26" Black	\$0
B6 26" Polished	\$140
Aluminum	

## Cylinders

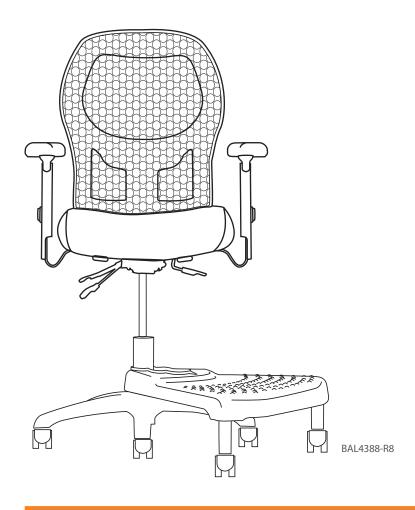
L2 4" Cylinder

L3 5" Cylinder	\$0
Headrests	pg 4
<b>HE</b> Height Adjustable <i>Black Vinyl</i>	\$60
H5 Dual Pivot Black Faux Leather	\$280



Popular Model

\$0



## **Series Code** Back Select an Arm pg 20 Select a Mech pg 21 3 Large Seat (22w x 19d) BAL Balance Ergo 4 Mesh Back 2 Lateral Sliding \$60 1 Basic Stool™ (23.5h x 19.25w) 5 No Arms \$0 8 Standard w/seat slider 8 360° NP \$175 9 Deluxe-tilt w/seat slider BAL

# Balance Ergo™ Stool

Basic Standard Deluxe-tilt







BAL4351	BAL4358	BAL4359
\$935	\$955	\$975
\$945	\$965	\$985
\$1,005	\$1,025	\$1,045
\$1,055	\$1,075	\$1,095
\$1,105	\$1,125	\$1,145
\$1,390	\$1,410	\$1,430
\$1,490	\$1,510	\$1,530

Grade C
Grade 1
Grade 2
Grade 3
Grade 4
Grade 5 – (Ultraleather™)
Grade 6 – (Madras Leather™)

44.5 x 26 x 26	44.5 x 26 x 26	44.5 x 26 x 26
24 x 28 x 26	24 x 28 x 26	24 x 28 x 26
32.5 lbs	39.5 lbs	40 lbs
42.5 lbs	49.5 lbs	50 lbs
22	22	22
21.5 – 29	22.5 – 30	22.5 – 30
16.5 – 17.5	15.5 – 17.5	15.5 – 17.5
R4°	R3°	R4°
19	19	19
23	23	23
99°	95° – 99°	95°-99°
3	3	3
26	26	26
1 yd	1 yd	1 yd

Box (H x W x D)
Chair Weight
Shipping Weight
Seat Width
Seat Height
Seat Angle
Back Width
Back Height
Back Angle
Lumbar Range
Base Diameter
COM Yardage

Chair (H x W x D)

## Features

## Standard Features

## Add option code after model BAL4388 -\_\_-

ĊZE

**Bases** 

•	Mesh	back

- Passive weight dispersion design
- Generous foam for optimal comfort

C0	Carpet Casters
<b>B0</b>	26" Black Base
L4	8" Cylinder

N N-dulgent® Memory Foam Seat only	\$75
N2 TheraGel™ Memory Foam Seat only	\$150
<b>Skins</b> not available on Quick S	hip
S1 Grade C or 1	\$95
S2 Grade 2	\$135
S5 Ultraleather™	\$250
Casters/Glides	
<b>(0</b> Carpet Casters	\$0
C1 Hard Floor Casters	\$25
C2 Glides	\$25
Casters Casters	\$90
Chrome Hard Floor Casters	\$100

General

N Aldulaant®

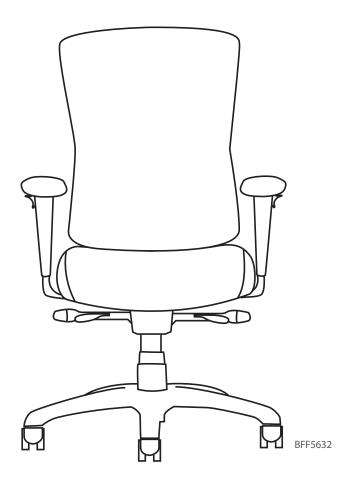
<b>B0</b> 26" Black	\$0
B6 26" Polished Aluminum	\$140
Chair Cylinders	
L1 3" Cylinder	\$0
2 4" Cylinder	\$0
■ 5" Cylinder	\$0
Stool Cylinders	
L4 8" Cylinder	\$0
L5 10" Cylinder	\$0
L7 7" Cylinder	\$0

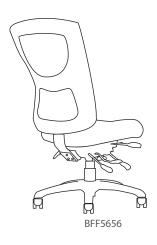
HE Height Adjustable  Black Vinyl	\$60
H5 Dual Pivot Black Faux Leather	\$280
Footrings for stool cylinders	only
R1 18" Black Plastic	\$60
R2 20" Chrome	\$80
NeXtep® for stool cylinders	only
NeXtep® for stool cylinders R8 8" w/Casters	only \$185
•	
R8 8" w/Casters	\$185
R8 8" w/Casters R10 10" w/Casters	\$185 \$185
R8 8" w/Casters R10 10" w/Casters R18 8"/10" w/Casters	\$185 \$185 \$295

Headrests

For additional stool options see page 65







## How to Specify

Series Code	Select a Back	Select a Seat	Select an Arm	pg 20	Select a Mech pg 21
BFF BFF®	5 Mid Back (26h x 20w) 6 High Back (29h x 20w)	<ul> <li>6 Medium Seat         <ul> <li>(19.5wx 18d)</li> </ul> </li> <li>7 Large Seat         <ul> <li>(22wx 18d)</li> </ul> </li> </ul>	<ul> <li>4" Adjustable</li> <li>4" Adjustable w/Pivot</li> <li>Lateral Sliding</li> <li>3 " Adjustable</li> <li>Swing</li> <li>No Arms</li> <li>C Loop</li> <li>Chrome Loop</li> <li>5-way</li> <li>Adjustable</li> </ul>	\$125 \$150 \$140 \$75 \$295 \$0 \$75 \$75 \$150	Forward Pivot Synchro  I  Multi-tilt  I  I  I  I  I  I  I  I  I  I  I  I  I
BFF	5	6	3		2



Grade C	
Grade 1	
Grade 2	~
Grade 3	
Grade 4	
Grade 5	
Grade 6	

42 x 26 x 26	42 x 26 x 26	45 x 26 x 26	45 x 26 x 26	42 x 26 x 26	42 x 26 x 26	45 x 26 x 26	45 x 26 x 26
36 x 26 x 19	36 x 26 x 19	36 x 26 x 19	36 x 26 x 19				
54 lbs	54 lbs	54 lbs	54 lbs	58.5 lbs	58.5 lbs	58.5 lbs	58.5 lbs
64 lbs	64 lbs	64 lbs	64 lbs	68.5 lbs	68.5 lbs	68.5 lbs	68.5 lbs
19.5	22	19.5	22	19.5	22	19.5	22
17.5 – 22.5	17.5 – 22.5	17.5 – 22.5	17.5 – 22.5	18.25 – 23.25	18.25 – 23.25	18.25 – 23.25	18.25 – 23.25
16.5 – 19.5	16.5 – 19.5	16.5 – 19.5	16.5 – 19.5	15 – 17.5	15.5 – 18	15 – 17.5	15.5 – 18
F6°-R13°	F6°-R13°	F6°-R13°	F6°-R13°	F2°-R8°	F7° – R16°	F2° – R8°	F7° – R16°
20	20	20	20	20	20	20	20
25 – 28	25 – 28	27 – 30	27 – 30	25 – 28	25 – 28	27 – 30	27 – 30
103° – 125°	103° – 125°	96° – 112°	96° – 112°	102° – 122°	102° – 122°	96° – 112°	96° – 112°
3	3	3	3	3	3	3	3
26	26	26	26	26	26	26	26
2 yd	2 yd	2 yd	2 yd				

Chair (H x W x D) Box (H x W x D) Chair Weight Shipping Weight Seat Width Seat Height Seat Depth (optional) Seat Angle Back Width Back Height Back Angle Lumbar Range Base Diameter COM Yardage

## **Features**

## Standard Features

- Up to 13 active adjustments
- Height wadjustable back
- Up to 4 fabric choices per chair To discuss options contact cs@np-us.com
- · Passive weight dispersion design
- Generous foam for optimal comfort

0.	Carpet Casters
30	26" Black Base

<b>CO</b>	Carpet Casters
B0	26" Black Base
L3	5" Cylinder

## Add option code after model BFF5632-

Gene	eral	
D2	Adjustable Lumbar Support	\$100
F	Fring® Footrest Only available on (B0)	\$50
N	N-dulgent® Memory Foam	\$125
N2	TheraGel™ Memory Foam	\$200
S	Seat Slider	\$75
<b>Z</b> 1	Connexion™ Arm Not available w/ the (6) & (7) arm	\$750

## **Finishes**

J Upholstered Arm Pad Only available on the (2) arm

## Casters/Glides

CO Carpet Casters	\$0
C1 Hard Floor Casters	\$25
C Glides	\$25
3 Hard Floor Brake/In	\$185
C4 Hard Floor Brake/ Out	\$60

## Bases

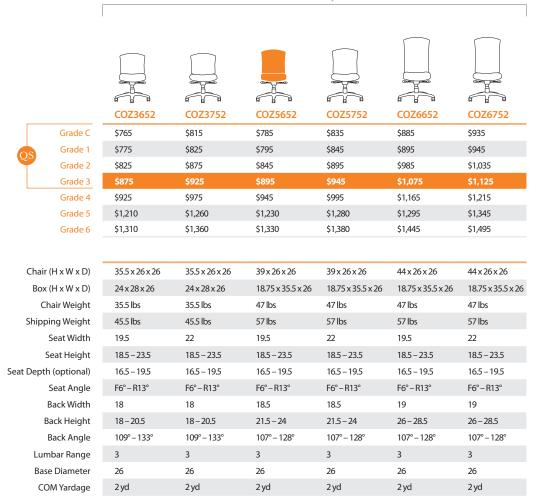
Dases	
<b>B0</b> 26" Black	\$0
B6 26" Polished Aluminum	\$140
B7 26" Black Aluminum	\$100

## Cylinders

L1 3" Cylinder	\$0
L2 4" Cylinder	\$0
L3 5" Cylinder	\$0







## How to Specify



Series Code	Select a Back	Select a Seat	Select an Arm pg 20 Select a Mech pg 21
COZ Cozi®	3 Small Back (19h x 19w) 5 Mid Back (23h x 19w) 6 High Back (27h x 19w)	6 Medium Seat (19.5w x 18d) 7 Large Seat (22w x 18d)	0 4" Adjustable \$125 1 4" Adjustable \$150 w/Pivot 2 Lateral Sliding \$140 3 3" Adjustable \$75 4 Swing \$295 5 No Arms \$0 6 C Loop \$75 7 Chrome \$75 Loop 9 5-way Adjustable 2 Forward Pivot Synchro Synchro  6 Multi-tilt 6 Multi-tilt 1 1
COZ	5	6	3



18.25 - 23.25

16.5 - 19

F8°-R18°

22 – 25

102° – 122°

19

26

2 yd

Chair (H x W x D) Box (H x W x D) Chair Weight **Shipping Weight** Seat Width Seat Height Seat Depth (optional) Seat Angle **Back Width Back Height Back Angle** Lumbar Range Base Diameter COM Yardage

## **Features**

18.25 - 23.25

16.25 - 18.75

F5°-R8°

18 – 20.5

100° – 120°

19

26

2 yd

18.25 - 23.25

16.25 - 18.75

F5°-R8°

18-20.5

100° - 120°

19

3

26

2 yd

## **Standard Features**

- Up to 13 active adjustments 0 · Passive weight
- dispersion design
- · Generous foam for optimal comfort

Carpet Casters

18.25 - 23.25

16.5 - 19

F6°-R16°

22-25

102° - 122°

19

26

2 yd

- 26" Black Base **B0**
- L3 5" Cylinder

## General

18.25 - 23.25

16.5 - 19

F6°-R16°

24-27

103°-120°

19

26

2yd

18.25 – 23.25

16.5 - 19

F8°-R18°

24 – 27

103° – 120°

19

26

2 yd

### **CR** Cleanroom to Class \$120 100 D2 Adjustable Lumbar \$100 Support **E** ESD \$290 For availability contact cs@np-us.com F Fring® Footrest \$50 Only available on (B0) N N-dulgent® \$125 Memory Foam N2 TheraGel™ Memory \$200 Foam Seat Slider \$75 **Z1** Connexion™ Arm \$750

Not available w/ the (6) & (7) arm

## **Finishes**

Add option code after model COZ5636 -

J Upholstered Arm Pad Only available on the (2) arm	\$6
sters/Glides	

<b>(0</b> Carpet Casters	\$0
C1 Hard Floor Casters	\$25
<b>Q</b> Glides	\$25
3 Hard Floor Brake/In	\$185
C4 Hard Floor Brake/Out	\$60
Bases	

Dases	
<b>B0</b> 26" Black	\$0
<b>B6</b> 26" Polished Aluminum	\$140
B7 26" Black Aluminum	\$100

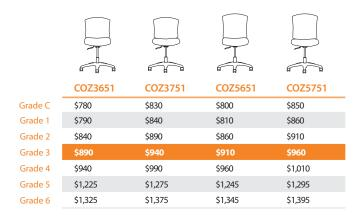
## Cylinders

L1 3" Cylinder	\$0
L2 4" Cylinder	\$0
L3 5" Cylinder	\$0

## Headrests

**H6** Dual Pivot \$280 Matching Upholstery







 $\Box$ 

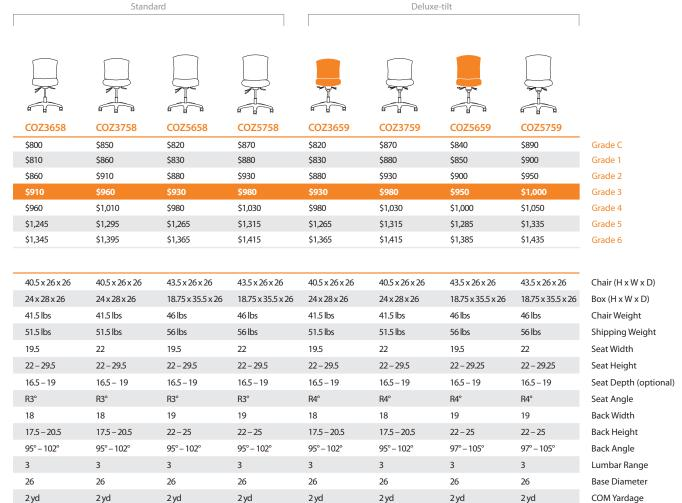
40 x 26 x 26 40 x 26 x 26 43 x 26 x 26 43 x 26 x 26 24 x 28 x 26 24 x 28 x 26 18.75 x 35.5 x 26 18.75 x 35.5 x 26 29.5 lbs 29.5 lbs 34 lbs 34 lbs 39.5 lbs 39.5 lbs 44 lbs 44 lbs 19.5 22 19.5 22 20.5 – 28 20.5 – 28 20.5 – 28 20.5 – 28 16.5 – 18.5 16.5 - 18.5 16.5 – 18.5 16.5 – 18.5 R4° R4° R4° R4° 18 18 19 19 21.5 21.5 21.5 21.5 103° 103° 103° 103° 3 3 3 3 26 26 26 26 2 yd 2 yd 2 yd 2 yd

## How to Specify

Series Code	Select a Back	Select a Seat	Select an Arm	pg 20	Select a Mech pg 21
COZ Cozi* Stool	3 Small Back (19h x 19w) 5 Mid Back (23h x 19w)	6 Medium Seat (19.5w x 18d) 7 Large Seat (22w x 18d)	<ul> <li>4" Adjustable</li> <li>4" Adjustable w/Pivot</li> <li>Lateral Sliding</li> <li>3" Adjustable</li> <li>Swing</li> <li>No Arms</li> <li>C Loop</li> <li>Chrome Loop</li> <li>5-way Adjustable</li> </ul>	\$125 \$150 \$140 \$75 \$295 \$0 \$75 \$75 \$150	<ul> <li>Basic</li> <li>Standard w/seat slider</li> <li>Deluxe-tilt w/seat slider</li> </ul>
COZ	5	6	3		8

COM Yardage

COZ5638-R8



# **Features**

# **Standard Features**

# Add option code after model COZ5638

- Passive weight dispersion design
- · Generous foam for optimal comfort
- CO **Carpet Casters**
- 26" Black Base **B0**
- L4 8" Cylinder

CR Cleanroom to Class 100	\$120
D2 Adjustable Lumbar Support	\$100
<b>E</b> ESD For availability contact cs@np-us.com	\$290
F Fring® Footrest Only available on (B0)	\$50
N N-dulgent® Memory Foam	\$125
N2 TheraGel™ Memory Foam	\$200
71 Connexion™ Arm Not available w/ the (6) & (7) arm	\$750
Finishes	

General

J Upholstered Arm Pad Only available on the (2) arm

# Casters/Glides

**(1)** Carpet Casters

·	
C1 Hard Floor Casters	\$25
C Glides	\$25
G Hard Floor Brake/In	\$185
C4 Hard Floor Brake/Out	\$60
Bases	
<b>B0</b> 26" Black	\$0
B6 26" Polished Aluminum	\$140
B7 26" Black Aluminum	\$100

# **Chair Cylinders**

L1 3" Cylinder	\$0
L2 4" Cylinder	\$0
L3 5" Cylinder	\$0

# Headrests

**H6** Dual Pivot \$280 Matching Upholstery

# **Stool Cylinders**

\$0

L4 8" Cylinder	\$0
L5 10" Cylinder	\$0
L7 7" Cylinder	\$0

# Footrings for stool cylinders only

R1 18" Black Plastic	\$60
R2 20" Chrome	\$80
NeXtep® for stool cylinders or	nly

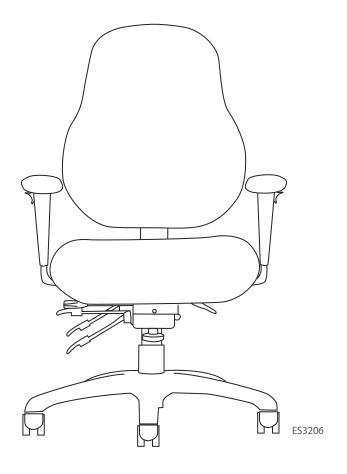
NeXtep® for stool cylinders only		
R8 8" w/Casters	\$185	
R10 10" w/Casters	\$185	
R18 8"/10" w/Casters	\$295	
RW8 Wide 8" w/Casters	\$295	
RW10 Wide 10" w/Casters	\$295	
Also available w/Glides		

For additional stool options see page 65











# How to Specify

Series Code ES E-Series™	Select a Back  2 Mid Back (18h x 17.5w)  3 High Back (23.5h x 19.25w)	2 Medium Seat (21w x 19d)	Select an Arm  0 4" Adjustable 2 Lateral Sliding 5 No Arms 9 5-way Adjustable	pg 20 \$125 \$140 \$0 \$150	Mech  6 Multi-tilt	pg 21
ES	3	2	0		6	





ES2256 ES3256 \$870 \$870

Cloud 9<sup>™</sup> or Revive<sup>™</sup>

Chair (H x W x D)



34 x 26 x 26	39 x 26 x 26
28 x 26 x 24	28 x 26 x 24
52.5 lbs	58 lbs
62.5 lbs	68 lbs
20.5	20.5
18.5 – 22.5	18.5 – 22.5
15.5 – 18	16 – 18
F1°-R20°	F1°-R16°
17	19.5
17-21	21 – 25
102° – 120°	97° – 112°
4	4
26	26
2 yd	2 yd

Specs may differ for stools





# **Features**

- Up to 13 active adjustments
- Contoured seat designs
- Passive weight dispersion design
- Generous foam for optimal comfort
- · Only available in Cloud 9<sup>™</sup> or Revive<sup>™</sup> fabric

# Standard Features

- Carpet Casters CO 26" Black Base L2 4" Cylinder
- Seat Slider

# General

- F Fring® Footrest \$50 Only available on (B0) \$750
- **Z1** Connexion™ Arm

# Casters/Glides

Corpet Casters	\$0
C1 Hard Floor Casters	\$25

Add option code after model ES3206 -

Dases	
<b>BO</b> 26" Black	\$0

# **Chair Cylinders**

L1 3" Cylinder	\$0
2 4" Cylinder	\$0
3 5" Cylinder	\$0

# **Stool Options**

Stool Cylinders			
L4 8" Cylinder	\$55		
L5 10" Cylinder	\$55		
Footrings for stool cylinders only			
R1 18" Black Plastic	\$60		
R2 20" Chrome	\$80		

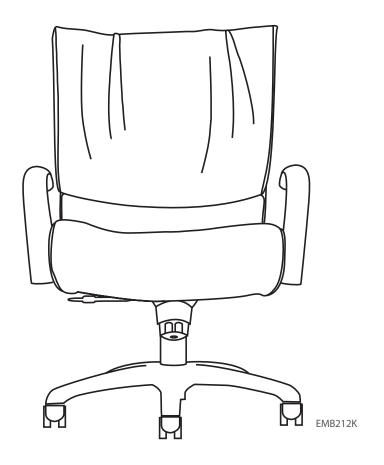
# **NeXtep®** for stool cylinders only

no o w/Casters	\$100
R10 10" w/Casters	\$185
R18 8"/10" w/Casters	\$295
RW8 Wide 8" w/Casters	\$295
RW10 Wide 10" w/Casters	\$295

Also available w/Glides

For additional stool options see page 65







# How to Specify

Series Code	Select a Back	Seat	Arm	pg 20	Select a Mech	pg 21
EMB Embrace™	1 Mid Back (23h x 22w) 2 High Back (26h x 22w)	1 Medium Seat (20w x 18d)	2 CLoop	\$0	T Tilt-swivel  K Knee-tilt	75-
EMB	2	1	2		K	

# Embrace™



**EMC020 EMC022** Pulled Fabric Standard \$595 \$695 Grade C \$605 \$705 Grade 1 Grade 2 \$695 \$795 Grade 3 **EMC020 EMC022** Pillow Top Standard \$785 \$885 Grade 4 \$805 \$905 Grade 5a – (Black Natural™) QS \$995 \$1,095 Grade 5b − (Ultraleather<sup>™</sup> Black) \$1,040 \$1,140 Grade 5c − (Ultraleather<sup>™</sup> Color) \$1,140 \$1,240 Grade 6 – (Madras Leather™) Chair (H x W x D) 38.5 x 25 x 28 38.5 x 25 x 28 Box (H x W x D) 30 x 28 x 47 30 x 28 x 47 49 lbs 49 lbs Chair Weight 59 lbs 59 lbs Shipping Weight Seat Width 21 21 Seat Height 20 20 Seat Depth 20.5 20.5 Seat Angle 6 6 Back Width 21 21 **Back Height** 20 20 NA NA **Back Angle** NA 8 Arm Height NA 20.5 Arm Width 20 20 Base Diameter 2 yd 2 yd COM Yardage - Pulled Fabric 4 yd 4yd COM Yardage – Pillow Top

Guest

Not available in Cloud 9<sup>™</sup> or Revive<sup>™</sup>

# **Features**

# Standard Features

**Finishes** 

- Up to 4 active adjustments
- · Pillow top or pulled fabric upholstery
- Passive weight dispersion design
- · Generous foam for optimal comfort
- · Built-in lumbar

Carpet Casters CO

Tilt-swivel

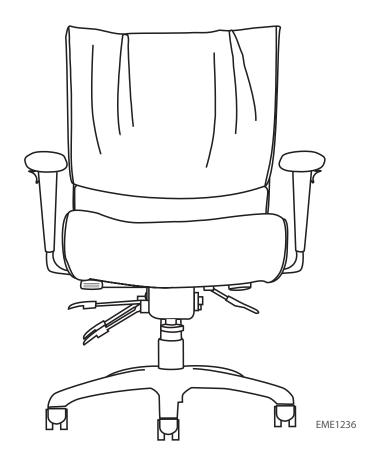
- 26" Black Base **B0**
- L2 4" Cylinder
- C Loop Arms
- Knee-tilt
- **Carpet Casters**
- 26" Black Base
- 3" Cylinder L1
- C Loop Arms

Chrome Package \$295 Aluminum loop arm & aluminum base

Add option code after model EMB212K -

FP Fabric Pillow Top \$225 Grade C, 1, 2 & 3

Popular Model





# How to Specify

Series Code	Back	Seat	Select an Arm	pg 20	Mech	pg 21
<b>EME</b> Embrace Ergo™	1 Mid Back	2 Medium Seat	0 4" Adjustable	\$125	6 Multi-tilt	
	(20h x 22w)	(21w x 19d)	1 4" Adjustable w/Pivot	\$150	$\bigcap_{t}$	
			3 3" Adjustable	\$75		
			5 No Arms	\$0	8 %;	
			6 C Loop	\$125		
EME	1	2	3		6	

Embrace Ergo™

# EME1256

\$890 \$900 \$990

# EME1256

\$1,080 \$1,100 \$1,290 \$1,335 \$1,435

39 x 26 x 26 30 x 28 x 47 61 lbs 71 lbs

21 18-22

> 18-20 F7°-R17° 22

20-23 105° – 120°

26 2 yd 4 yd

Guest

EMC020	EMC022
\$595	\$695
\$605	\$705
\$695	\$795
6705	±005

# Pulled Fabric Standard Grade C Grade 1 Grade 2 Grade 3

EMC020	EMC022
\$785	\$885
\$805	\$905
\$995	\$1,095
\$1,040	\$1,140
\$1,140	\$1,240

\$1,140	\$1,240
38.5 x 25 x 28	38.5 x 25 x 28
30 x 28 x 47	30 x 28 x 47
49 lbs	49 lbs
59 lbs	59 lbs
21	21
20	20
20.5	20.5
6	6
21	21
20	20
NA	NA
NA	NA
20	20
2 yd	2 yd
4yd	4 yd

Pillow Top Standard
Grade 4
Grade 5a – (Black Natural™) QS
Grade 5b – (Ultraleather™ Black)
Grade 5c − (Ultraleather $^{TM}$ Color)
Grade 6 − (Madras Leather™)

Box (H x W x D)
Chair Weight
Shipping Weight
Seat Width
Seat Height
Seat Depth
Seat Angle
Back Width
Back Height
Back Angle
Lumbar Range
Base Diameter
COM Yardage – Pulled Fabric
COM Yardage – Pillow Top

Chair (H x W x D)

Not available in Cloud 9™ or Revive™

# **Features**

# Standard Features

- Up to 11 active adjustments Carpet Casters CO
- Height adjustable back 26" Black Base • Passive weight
- dispersion design • Generous foam for optimal comfort
- Built-in lumbar

- 4" Cylinder

F Fring® Footrest \$50 Only available on (B0) Seat Slider \$75

# **Finishes**

FP Fabric Pillow Top Grade C, 1, 2 & 3

# Casters/Glides

Add option code after model EME1236 -

\$225

**(1)** Carpet Casters \$0 **C1** Hard Floor Casters \$25 Clides \$25 G Hard Floor Brake/In \$185 **(4** Hard Floor Brake/Out

## **Bases**

B0 26" Black \$0 B8 27" Brushed \$140 Aluminum Standard w/3" cylinder (L1)

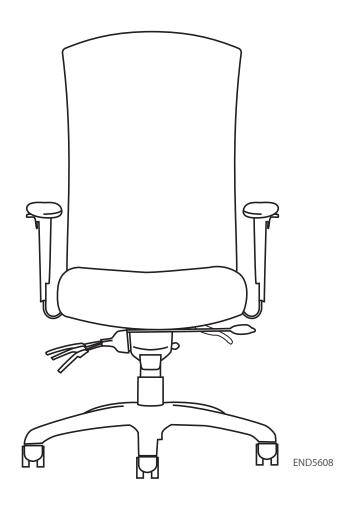
# Cylinders

L1 3" Cylinder	\$0
2 4" Cylinder	\$0
■ 5" Cylinder	\$0









# How to Specify

Series Code	Select a Back	Select a Seat	Select an Arm	pg 20	Mech	pg 21
END N-dure™	<ul> <li>4 Mesh Back         Not height adjustable (23.5h x 19.25w)</li> <li>5 Mid Back (23h x 19w)</li> <li>6 High Back (27h x 19w)</li> </ul>	6 Medium Seat (19.5w x 18d) 7 Large Seat (22w x 18d)	<ul><li>0 4" Adjustable</li><li>4 Swing</li><li>5 No Arms</li></ul>	\$125 \$295 \$0	8 Multi-tilt	
END	5	6	0		8	

# N.dure™





Grade C	
Grade 1	09
Grade 2	
Grade 3	
Grade 4	
Grade 5	
Grade 6	

Chair (H x W x D)

39 x 26 x 26	39 x 26 x 26	41 x 26 x 26	41 x 26 x 26	40 x 26 x 26	40 x 26 x 26
36 x 26 x 19	28 x 26 x 24	28 x 26 x 24			
51.5 lbs	51.5 lbs	52 lbs	52 lbs	48 lbs	48.5 lbs
61.5 lbs	61.5 lbs	62 lbs	62 lbs	58 lbs	58.5 lbs
19.5	22	19.5	22	19.5	22
19-24	19.5 – 24.5	19-24	19.5 – 24.5	18-23	19.5 – 24.5
17 – 19	17.5 – 20	17 – 19	17.5 – 20	16-18	19-21
F5° – R10°	F8°-R18°	F5° – R10°	F8°-R18°	F6°-R11°	F8°-R18°
19	19	19	19	19	19
22 – 25	22-25	23-26	23-26	24	24
105° – 120°	105° – 120°	105° – 120°	105° – 120°	100° – 115°	100° – 115°
3	3	3	3	3	3
26	26	26	26	26	26
2 yd	2 yd	2 yd	2 yd	1 yd	1 yd

Box (H x W x D) Chair Weight Shipping Weight Seat Width Seat Height Seat Depth Seat Angle Back Width **Back Height Back Angle** Lumbar Range Base Diameter COM Yardage



**Stool Options** 

**Stool Cylinders** 

L4 8" Cylinder

L5 10" Cylinder

R1 18" Black Plastic

R2 20" Chrome

R8 8" w/Casters

R10 10" w/Casters

R18 8"/10" w/Casters

RW8 Wide 8" w/Casters

RW10 Wide 10" w/Casters

Also available w/Glides

**Footrings** for stool cylinders only

**NeXtep®** for stool cylinders only

Specs may differ for stools

# **Features**

# • Up to 11 active adjustments

- · Standard with upholstered back outer
- Supports users up to 350 lbs
- 24/7 Continuous-shift with 5-year warranty available only on Ace & Spacer upholstery
- · Passive weight dispersion design
- Generous foam for optimal comfort

# **Standard Features**

#### C0 **Carpet Casters**

- 26" Black Base
- 5" Cylinder
- Seat Slider

# Add option code after model END5608 -

\$290

# General

CR Cleanroom to Class	\$120
100	
D2 Adjustable Lumbar	\$100

- D2 Adjustable Lumbar Support
- Not avail. on (4) back **E** ESD
- Not avail, on (4) back For avail. contact cs@np-us.com
- N-dulgent® Memory \$125 Foam
- N2 TheraGel™ Memory \$200 Foam

# **Finishes**

- **U1** Ballistic Upholstery **Back Outer** 
  - Not avail. on (4) back

# **Skins** not available on Quick Ship

S1 Grade C or 1 Only available on (4) back in fabrics with 1.000.000+ double rubs

# Casters/Glides

Carpet Casters	\$0
C1 Hard Floor Casters	\$25

## Bases

BO 26" Black	\$0
B7 26" Black Aluminum	\$100
B14 28" Intensive Use	\$125
Black	

# **Chair Cylinders**

L1 3" Cylinder	\$0
2 4" Cylinder	\$0
L3 5" Cylinder	\$0

# Headrests pg 4

280

\$280

Offiny avail. Off (1) back
H6 Dual Pivot
Matching Upholstery
Only avail. on (5) &
(6) back

For additional stool options see page 65



\$55

\$55

\$60

\$80

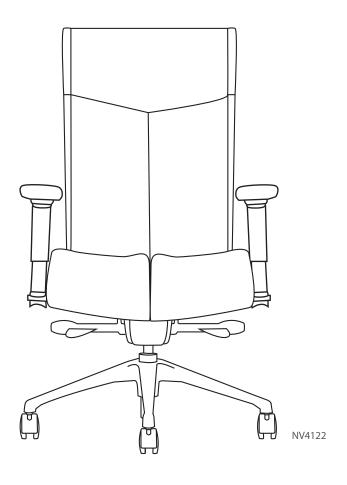
\$185

\$185

\$295

\$295

\$295





# How to Specify

Series Code	Select a Back	Select a Seat	Select an Arm	Mech pg 21
NV NVTM	3 High Back (27h x 19w) 4 Pillow Top, High Back (29h x 19.5w)	<ol> <li>Pillow Top, Medium Seat (20.5wx 18.5d)</li> <li>Pillow Top, Large Seat (20.5wx 19.5d)</li> <li>Medium Seat (22wx 19d)</li> </ol>	0 Polished \$0 Aluminum Loop 2 Lateral Sliding \$0 5 No Arms (\$100)	2 Forward Pivot Synchro
NV	4	1	2	2















NV3422	NV3122	NV3222	NV4422	NV4122	NV4222
\$1,340	\$1,390	\$1,440	\$1,440	\$1,490	\$1,540
\$1,350	\$1,400	\$1,450	\$1,450	\$1,500	\$1,550
\$1,440	\$1,490	\$1,540	\$1,540	\$1,590	\$1,640
\$1,530	\$1,580	\$1,630	\$1,630	\$1,680	\$1,730
\$1,620	\$1,670	\$1,720	\$1,720	\$1,770	\$1,820
\$1,750	\$1,800	\$1,850	\$1,850	\$1,900	\$1,950
\$1,900	\$1,950	\$2,000	\$2,000	\$2,050	\$2,100
\$2,175	\$2,225	\$2,275	\$2,275	\$2,325	\$2,375

Grade C Grade 1 Grade 2 Grade 3

Grade 4

Grade 5 – (Ultraleather™)

Grade 6 – (Madras Leather™)

Grade 7 – (Eco-friendly Leather)

41.5 x 26 x 26	41.5 x 26 x 26	41.5 x 26 x 26	42 x 26 x 26	42 x 26 x 26	42 x 26 x 26
42.5 x 29 x 29					
45.5 lbs	45.5 lbs	45.5 lbs	46.5 lbs	46.5 lbs	46.5 lbs
55.5 lbs	55.5 lbs	55.5 lbs	56.5 lbs	56.5 lbs	56.5 lbs
19.5	20.5	20.5	19.5	20.5	20.5
18 – 20.75	19.5 – 22	19.5 – 22	18 – 20.75	19.5 – 22	19.5 – 22
18.5 – 21.5	15.5 – 18.5	19-22	18.5 – 21	18 – 20.5	18 – 20.5
F5°-R10°	F5°-R10°	F5° – R10°	F6° – 12°	F8° – R14°	F8° – 14°
19	19	19	19	19	19
23.5 – 27.5	23.5 – 27.5	23.5 – 27.5	24-28	23.5 – 27.5	23.5 – 27.5
100° – 115°	100° – 115°	100° – 115°	98° – 114°	100° – 115°	100° – 115°
4	4	4	4	4	4
26	26	26	26	26	26
2 yd	2 yd	2 yd	2.5 yd	2.5 yd	2.5 yd

Chair (H x W x D)
Box (H x W x D)
Chair Weight
Shipping Weight
Seat Width
Seat Height
Seat Depth
Seat Angle
Back Width
Back Height
Back Angle
Lumbar Range
Base Diameter
COM Yardage

Not available in Cloud 9™ or Revive™

# **Features**

- Up to 13 active adjustments
- · High back with built-in lumbar
- Contoured seat with split waterfall
- Passive weight dispersion design
- Removable inner pad in upper back Only available on (4) back

## \_\_\_\_

- (0 Carpet Casters
- B16 26" High Crown Black Base

**Standard Features** 

- .0 3" Cylinder
- Lateral Sliding Arms
- Seat Slider

# General D2 Adjustable Lumbar Support

Not available on (3) back

# Finishes

- J Upholstered \$65 Arm Pad Only available on
- the (2) arm

  NS No Seat Split

# Casters/Glides

Add option code after model NV4122 -\_\_-\_

\$100

- **CO** Carpet Casters \$0 **C1** Hard Floor Casters \$25
- C8 Chrome Carpet \$90
  Casters
- Chrome Hard Floor \$100 Casters

# Bases

- B0 26" Black \$0
  B6 26" Polished \$140
  Aluminum
  B15 26" High Crown \$55
- Polished Aluminum

  B16 26" High Crown

Black

- B18 26" Polished Aluminum w/Black Inlay
- B19 26" Polished Aluminum w/Out Inlays

# Cylinders

2 4" Cylinder	\$0
■ 5" Cylinder	\$0

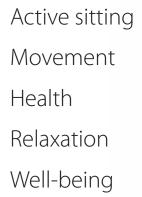
QS



\$0

\$75

\$75





# Active sitting with feedback

Much of modern life takes place in a seated position – although the human body is designed for movement. The ONGO® seat strikes a balance between these apparently conflicting needs. Naturally, you can sit on it. But you can also move on it: the curved base responds to any shift in weight, activating the body's musculature system. The ball track built into the foot of the ONGO® seat gives acoustic feedback on every movement.

When you hear the ball humming along the track, you know you're moving in the right direction. The ball track's feedback function makes the ergonomically designed stool an innovative piece of fitness equipment. Plus, exercises designed specifically for the ONGO® seat let you focus on practicing active sitting.













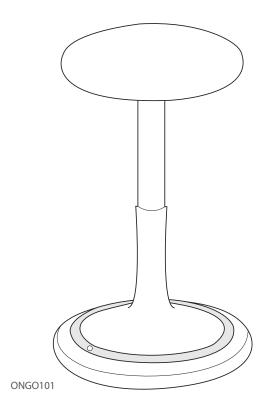




# **ONGO101**

\$800 Black Knit

21.7 x 14.5 x	14.5	Chair (H x W x D
13 lbs		Chair Weight
23 lbs		Shipping Weigh
14.5		Seat Diameter
21.7 – 30.3		Seat Height



# Features

 Height adjustable with a high-quality gas spring

• Easy to handle & lightweight

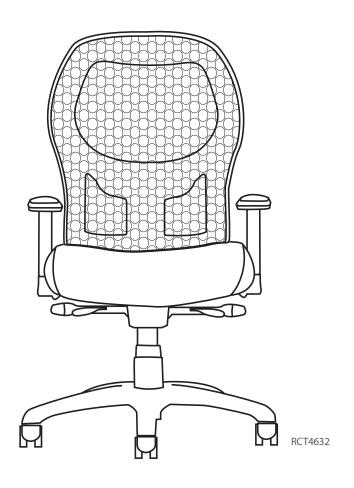
	p Ver:	
- Cuic		

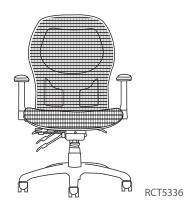
ONGO101

Body Black
Upholstery Black

# **Options**

Body		Skins QS	
Black - Standard	\$0	Black - Standard	\$0
White	\$50	Light Green	\$50
		Light Blue	\$50
		Violet	\$50
		Red	\$50





# How to Specify

Series Code	Back	Select a Seat	Select an Arm pg 20	Select a Mech pg 21
RCT Right Chair®	4 High Back (23.5h x 19.25d)	6 Medium Seat (19.5w x 18d) 7 Large Seat (22w x 18d)	2 Lateral Sliding \$140 3 3" Adjustable \$75 5 No Arms \$0 9 5-way \$150 Adjustable	2 Forward Pivot Synchro  1
RCT	4	6	3	2



RCT5352	RCT5356
ĊOOO	¢07E

Mesh



		6 H B	6 8 6
RCT4652	RCT4752	RCT4656	RCT4756
\$815	\$865	\$890	\$940
\$825	\$875	\$900	\$950
\$875	\$925	\$950	\$1,000
\$925	\$975	\$1,000	\$1,050
\$975	\$1,025	\$1,050	\$1,100
\$1,260	\$1,310	\$1,335	\$1,385
\$1,360	\$1,410	\$1,435	\$1,485

• • •	. ,	. ,	. ,	
\$1,260	\$1,310	\$1,335	\$1,385	Grade 5
\$1,360	\$1,410	\$1,435	\$1,485	Grade 6
41.5 x 26 x 26	41.5 x 26 x 26	40 x 26 x 26	40 x 26 x 26	Chair (H x W x D)
24 x 28 x 26	24 x 28 x 26	28 x 26 x 24	28 x 26 x 24	Box (H x W x D)
37 lbs	37 lbs	48 lbs	48.5 lbs	Chair Weight
47 lbs	47 lbs	58 lbs	58.5 lbs	Shipping Weight
19.5	22	19.5	22	Seat Width
17.5 – 22.5	17.5 – 22.5	18.25 – 23.25	18.25 – 23.25	Seat Height
16.5 – 19.5	16.5 – 19.5	16 – 18	19-21	Seat Depth (optio
F5°-R14°	F5° – R14°	F6°-R11°	F8°-R18°	Seat Angle

19

24

3

26

1 yd

100° – 115°

Chair (Frx vv x D)
Box (H x W x D)
Chair Weight
Shipping Weight
Seat Width
Seat Height
Seat Depth (optional)
Seat Angle
Back Width
Back Height
Back Angle
Lumbar Range
Base Diameter
COM Yardage

Grade C

Grade 1 Grade 2

Grade 3 Grade 4

41.5 x 26 x 26	40 x 26 x 26	Chair (H x W x D)
24 x 28 x 26	28 x 26 x 24	Box (H x W x D)
41 lbs	41.5 lbs	Chair Weight
51 lbs	51.5 lbs	Shipping Weight
20	20	Seat Width
15.25 – 20	16-21	Seat Height
16.5 – 19.5	16.5 – 19	Seat Depth (optional)
F1°-R5°	F6°-R11°	Seat Angle
19	19	Back Width
24	24	Back Height
100° – 120°	95° – 112°	Back Angle
3	3	Lumbar Range
26	26	Base Diameter
NA	NA	COM Yardage

# **Features**

19

24 102° - 120°

3

26

1 yd

19

24

3

26

1 yd

102° - 120°

# Standard Features

19

24

3

26

1 yd

100° – 115°

- Up to 13 active adjustments
- High back & contoured seat design
- Mesh seat or upholstered seat
- Passive weight dispersion design
- Generous foam for optimal comfort
- Carpet Casters
- 5" Cylinder

# General

F Fring® Footrest Only available on (B0)	\$50
N N·dulgent® Memory Foam	\$75

Option Codes for RCT4632 -

- Seat only N2 TheraGel™ Memory Foam
- Seat only Seat Slider \$75
- **Z1** Connexion™ Arm \$750 Not available on the (3) seat

# Casters/Glides

<b>(0</b> Carpet Casters	\$0
C1 Hard Floor Casters	\$25
C Glides	\$25

)	Base	
	В0	26

<b>BO</b> 26" Black	\$0
B6 26" Polished Aluminum	\$140

# Cylinders

L1 3" Cylinder	\$0
L2 4" Cylinder	\$0
3 5" Cylinder	\$0

# Headrests

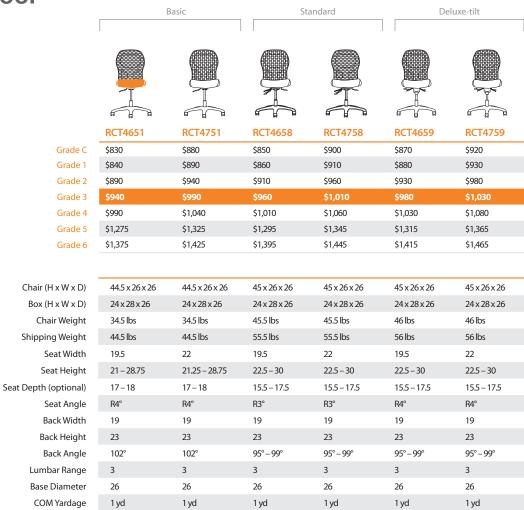
leadrests	pg 4
<b>HE</b> Height Adjustable Black Vinyl	\$60
H5 Dual Pivot	\$280

# Black Faux Leather

# **Skins** not available on Quick Ship

- S1 Grade C or 1 \$95 \$135

# **Right Chair® Stool**



#### How to Specify Series Code Select an Arm Select a Mech Select a Seat pg 20 RCT Right Chair® Stool 4 High Back 6 Medium Seat 2 Lateral Sliding 1 Basic \$140 (23.5h x 19.25d) (19.5w x 18d) 3 "Adjustable \$75 8 Standard 7 Large Seat w/seat slider 5 No Arms \$0 $(22w \times 18d)$ 9 Deluxe-tilt 9 5-way \$150 w/seat slider Adjustable **RCT**

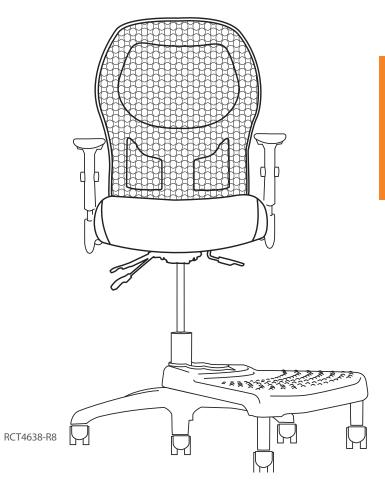
# Mesh/Mesh



Mesh

44.5 x 26 x 26	45 x 26 x 26	45 x 26 x 26
24 x 28 x 26	24×28×26	24 x 28 x 26
34.5 lbs	45.5 lbs	46 lbs
44.5 lbs	55.5 lbs	56 lbs
20.25	20.25	20.25
20.75 – 28.25	21.5 – 29	21.5 – 29
17.75 – 18.75	16 – 18	15.5 – 17.5
R4°	R3°	R4°
19	19	19
23	23	23
102°	95° – 99°	95° – 99°
3	3	3
26	26	26
NA	NA	NA

Chair (H x W x D) Box (H x W x D) Chair Weight **Shipping Weight** Seat Width Seat Height Seat Depth (optional) Seat Angle Back Width Back Height Back Angle Lumbar Range Base Diameter COM Yardage



# Features

# Standard Features

# Add option code after model RCT4638 -

•	High back & contoured
	seat design

- Mesh seat or upholstered seat
- Passive weight dispersion design
- · Generous foam for optimal comfort

CO	Carpet Casters
1.4	011 6 11 1 1 1 1

Only available on (B0)	250
N N-dulgent® Memory Foam Seat only	\$75
N2 TheraGel™ Memory Foam Seat only	\$150
71 Connexion™ Arm Not available on the (3) seat	\$750
Skins not available on Quick S	hip
S1 Grade C or 1	\$95
S2 Grade 2	\$135
S5 Ultraleather™	\$250
Casters/Glides	

**CO** Carpet Casters

**C** Glides

**C1** Hard Floor Casters

eral		Bases	
Fring® Footrest	\$50	<b>B0</b> 26" Black	\$0
Only available on (B0)		B6 26" Polished	\$140
N·dulgent® Memory Foam	\$75	Aluminum	
Seat only		Chair Cylinders	
? TheraGel™ Memory	\$150	L1 3" Cylinder	\$0
Foam		4" Cylinder	\$0
Seat only Connexion™ Arm	\$750	5" Cylinder	\$0
Not available on the	\$750		
(3) seat		Stool Cylinders	
		L4 8" Cylinder	\$0
s not available on Quick S	hip	L5 10" Cylinder	\$0
Grade C or 1	\$95	L7 7" Cylinder	\$0
2 Grade 2	\$135		
5 Ultraleather™	\$250		
ters/Glides			

\$0

\$25

\$25

Headrests	pg 4
<b>HE</b> Height Adjustable Black Vinyl	\$60
H5 Dual Pivot Black Faux Leather	\$280
Footrings for stool cylinders	s only
R1 18" Black Plastic	\$60
R2 20" Chrome	\$80
NeXtep® for stool cylinders	only
R8 8" w/Casters	\$185
R10 10" w/Casters	\$185
R18 8"/10" w/Casters	\$295
RW8 Wide 8" w/Casters	\$295
RW10 Wide 10" w/Casters	\$295
Also available w/Glides	
For additional stool	

options see page 65





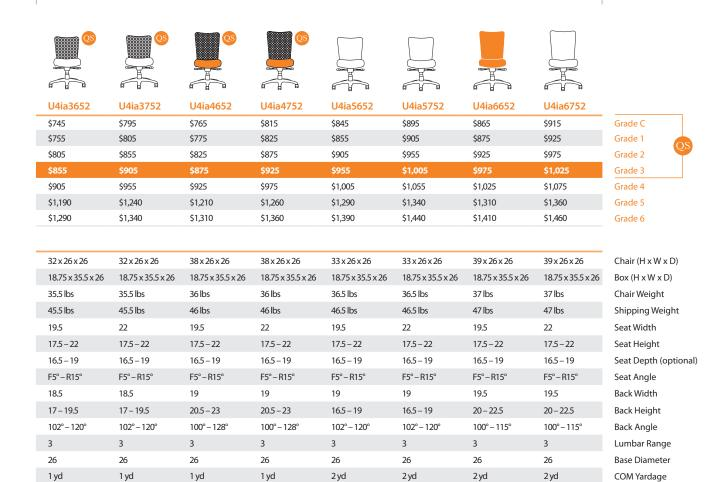
# How to Specify



#### Select an Arm pg 20 **Series Code** Select a Back Select a Seat Select a Mech pg 21 U4ia U4ia® Low Mesh Back Medium Seat 0 4" Adjustable \$125 0 Knee-tilt (19.5w x 18d) (22h x 18w) 1 4" Adjustable \$150 Mid Mesh Back 7 Large Seat w/Pivot (22w x 19d) 2 Lateral Sliding \$140 Low Uph. Back (22.5h x 18.5w) 3 "Adjustable \$75 Mid Uph. Back 4 Swing \$295 Forward Pivot (25.5h x 19.25w) Synchro 5 No Arms \$0 6 C Loop \$75 7 Chrome Loop \$75 9 5-way \$150 Adjustable U4ia 6 0







# **Features**

- Up to 13 active adjustments
- Mesh or upholstered back options
- · Passive weight dispersion design
- · Generous foam for optimal comfort

# Standard Features

# Knee-tilt

- **Carpet Casters** CO
- B0 26" Black Base
- L1 3" Cylinder
- Black Blurr Mesh

# Forward Pivot Synchro

- **Carpet Casters** CO
- B0 26" Black Base
- 5" Cylinder 13
- Black Blurr Mesh

# Add option code after model U4ia4600 -

\$50

\$75

\$150

\$75

\$750

\$0

# General

- F Fring® Footrest Only available on (B0)
- N N-dulgent® Memory
  - Foam Seat only
- N2 TheraGel™ Memory Foam Seat only
- Seat Slider Only available on (2) mech
- **Z1** Connexion™ Arm Not available w/ (6) & (7) arm

# **Finishes**

NR Non-removable upholstered back Only available on (5) & (6) back

# **Mesh Color**

MO Black Blurr \$0 M1 London (Navy) \$25 M2 Cognac (Red) \$25 M3 Mocha (Brown) \$25

# M4 Ivory M5 Silver

# **Skins** not available on Quick Ship

- S1 Grade C or 1 \$100 S2 Grade 2 \$250
- 55 Ultraleather™ \$250

#### **SU** Stitched \$275 Ultraleather™

## Casters/Glides

**(1)** Carpet Casters \$0 **C1** Hard Floor Casters \$25 Q Glides \$25

# **Bases**

\$25

\$25

BO 26" Black \$0 B6 26" Polished \$140 Aluminum

# Cylinders

L1 3" Cylinder \$0 L2 4" Cylinder \$0 L3 5" Cylinder \$0





Basic

				Ва	ISIC			
	U4ia3651	U4ia3751	U4ia4651	U4ia4751	U4ia5651	U4ia5751	U4ia6651	U4ia6751
Grade C	\$760	\$810	\$780	\$830	\$860	\$910	\$880	\$930
Grade 1	\$770	\$820	\$790	\$840	\$870	\$920	\$890	\$940
Grade 2	\$820	\$870	\$840	\$890	\$920	\$970	\$940	\$990
Grade 3	\$870	\$920	\$890	\$940	\$970	\$1,020	\$990	\$1,040
Grade 4	\$920	\$970	\$940	\$990	\$1,020	\$1,070	\$1,040	\$1,090
Grade 5	\$1,205	\$1,255	\$1,225	\$1,275	\$1,305	\$1,355	\$1,325	\$1,375
Grade 6	\$1,305	\$1,355	\$1,325	\$1,375	\$1,405	\$1,455	\$1,425	\$1,475
Chair (H x W x D)	39 x 26 x 26	39 x 26 x 26	42.5 x 26 x 26	42.5 x 26 x 26	39.5 x 26 x 26	39.5 x 26 x 26	43 x 26 x 26	43 x 26 x 26
Box (H x W x D)	18.75 x 35.5 x 26							
Chair Weight	31 lbs	31 lbs	32 lbs	32 lbs	31.5 lbs	31.5 lbs	32.5 lbs	31.5 lbs
Shipping Weight	41 lbs	41 lbs	42 lbs	42 lbs	41.5 lbs	41.5 lbs	42.5 lbs	41.5 lbs
Seat Width	19.5'	22	19.5	22	19.5	22	19.5	22
Seat Height	21.5 – 29	21.5 – 29	21.5 – 29	21.5 – 29	21.5 – 29	21.5 – 29	21.5 – 29	21.5 – 29
Seat Depth (optional)	17 – 18	17 – 18	17 – 18	17 – 18	17.5 – 18.5	17.5 – 18.5	17.5 – 18.5	17.5 – 18.5
Seat Angle	R4°							
Back Width	18.5	18.5	19	19	19	19	19.5	19.5
Back Height	18.5	18.5	22	22	19	19	22.5	22.5
Back Angle	101°	101°	97°	97°	97°	97°	97°	97°
Lumbar Range	NA							
Base Diameter	26	26	26	26	26	26	26	26
COM Yardage	1 yd	1 yd	1 yd	1 yd	2 yd	2yd	2yd	2yd
· ·								
				Stan	ndard			
				Stan	idara			
	U4ia3658	U4ia3758	U4ia4658	U4ia4758	U4ia5658	U4ia5758	U4ia6658	U4ia6758
Grade C	\$780	\$830	\$800	\$850	\$880	\$930	\$900	\$950
Grade 1	\$790	\$840	\$810	\$860	\$890	\$940	\$910	\$960
Grade 2	\$840	\$890	\$860	\$910	\$940	\$990	\$960	\$1,010
Grade 3	\$890	\$940	\$910	\$960	\$990	\$1,040	\$1,010	\$1,060
Grade 4	\$940	\$990	\$960	\$1,010	\$1,040	\$1,090	\$1,060	\$1,110
Grade 5	\$1,225	\$1,275	\$1,245	\$1,295	\$1,325	\$1,375	\$1,345	\$1,395
Grade 6	\$1,325	\$1,375	\$1,345	\$1,395	\$1,425	\$1,475	\$1,445	\$1,495
Chair (Han Mar D)	41 . 26 . 26	41 - 25 - 26	445-26-26	445-26-26	41.52626	41.52626	45 - 26 - 26	45 . 26 . 26
Chair (H x W x D)	41 x 26 x 26	41 x 26 x 26	44.5 x 26 x 26	44.5 x 26 x 26	41.5 x 26 x 26	41.5 x 26 x 26	45 x 26 x 26	45 x 26 x 26
Box (H x W x D)	18.75 x 35.5 x 26							
Chair Weight	39 lbs	39 lbs	40 lbs	40 lbs	39.5 lbs	39.5 lbs	40.5 lbs	40.5 lbs
Shipping Weight	49 lbs	49 lbs	50 lbs	50 lbs	49.5 lbs	49.5 lbs	50.5 lbs	50.5 lbs
Seat Width	19.5	22	19.5	22	19.5	22	19.5	22
Seat Height	22.5 – 29.5	22.5 – 29.5	22.5 – 29.5	22.5 – 29.5	22.5 – 29.5	22.5 – 29.5	22.5 – 29.5	22.5 – 29.5
Seat Depth (optional)	16.5 – 19	16.5 – 19	16.5 – 19	16.5 – 19	17 – 19.5	17 – 19.5	17 – 19.5	17 – 19.5
Seat Angle	R3°							
Back Width	18.5	18.5	19	19	19	19	19.5	19.5
Back Height	18.5	18.5	22	22	19	19	22.5	22.5
Back Angle	95° – 102°	95° – 102°	95° – 102°	95° – 102°	95° – 102°	95° – 102°	95° – 102°	95° – 102°
Lumbar Range	NA							
Base Diameter	26	26	26	26	26	26	26	26

1 yd

COM Yardage

1 yd

1 yd

1 yd

2 yd

2 yd

2 yd

2 yd

#### Deluxe-tilt

U4ia3659         U4ia3759         U4ia4659         U4ia4759         U4ia5659         U4ia5759         U4ia6659         U4ia6659           \$800         \$850         \$820         \$870         \$900         \$950         \$920         \$970           \$810         \$860         \$830         \$880         \$910         \$960         \$930         \$980           \$860         \$910         \$880         \$930         \$960         \$1,010         \$980         \$1,030           \$910         \$960         \$930         \$980         \$1,010         \$980         \$1,080           \$960         \$1,010         \$980         \$1,030         \$1,060         \$1,110         \$1,080         \$1,130           \$1,245         \$1,295         \$1,265         \$1,315         \$1,345         \$1,395         \$1,365         \$1,415           \$1,345         \$1,395         \$1,365         \$1,415         \$1,445         \$1,495         \$1,465         \$1,515								
\$810 \$860 \$830 \$880 \$910 \$960 \$930 \$980 \$860 \$910 \$880 \$930 \$960 \$1,010 \$980 \$1,030 <b>\$910 \$960 \$930 \$980 \$1,010 \$1,060 \$1,030 \$1,080</b> \$960 \$1,010 \$980 \$1,030 \$1,060 \$1,110 \$1,080 \$1,130 \$1,245 \$1,295 \$1,265 \$1,315 \$1,345 \$1,395 \$1,365 \$1,415	U4ia3659	U4ia3759	U4ia4659	U4ia4759	U4ia5659	U4ia5759	U4ia6659	U4ia6759
\$860 \$910 \$880 \$930 \$960 \$1,010 \$980 \$1,030 \$910 \$960 \$1,030 \$1,030 \$1,030 \$1,030 \$1,030 \$1,040 \$1,0	\$800	\$850	\$820	\$870	\$900	\$950	\$920	\$970
\$910         \$960         \$930         \$980         \$1,010         \$1,060         \$1,030         \$1,080           \$960         \$1,010         \$980         \$1,030         \$1,060         \$1,110         \$1,080         \$1,130           \$1,245         \$1,295         \$1,265         \$1,315         \$1,345         \$1,395         \$1,365         \$1,415	\$810	\$860	\$830	\$880	\$910	\$960	\$930	\$980
\$960 \$1,010 \$980 \$1,030 \$1,060 \$1,110 \$1,080 \$1,130 \$1,245 \$1,295 \$1,265 \$1,315 \$1,345 \$1,395 \$1,365 \$1,415	\$860	\$910	\$880	\$930	\$960	\$1,010	\$980	\$1,030
\$1,245 \$1,295 \$1,265 \$1,315 \$1,345 \$1,395 \$1,365 \$1,415	\$910	\$960	\$930	\$980	\$1,010	\$1,060	\$1,030	\$1,080
	\$960	\$1,010	\$980	\$1,030	\$1,060	\$1,110	\$1,080	\$1,130
\$1,345 \$1,395 \$1,365 \$1,415 \$1,445 \$1,495 \$1,465 \$1,515	\$1,245	\$1,295	\$1,265	\$1,315	\$1,345	\$1,395	\$1,365	\$1,415
	\$1,345	\$1,395	\$1,365	\$1,415	\$1,445	\$1,495	\$1,465	\$1,515

41 x 26 x 26	41 x 26 x 26	44.5 x 26 x 26	44.5 x 26 x 26	41.5 x 26 x 26	41.5 x 26 x 26	45 x 26 x 26	45 x 26 x 26	Ch
18.75 x 35.5 x 26	18.75 x 35.5 x26	18.75 x 35.5 x 26	18.75 x 35.5 x 26	Во				
39 lbs	39 lbs	40 lbs	40 lbs	39.5 lbs	39.5 lbs	40.5 lbs	40.5 lbs	Cł
49 lbs	49 lbs	50 lbs	50 lbs	49.5 lbs	49.5 lbs	50.5 lbs	50.5 lbs	Sł
19.5	22	19.5	22	19.5	22	19.5	22	Se
22.5 – 29.5	22.5 – 29.5	22.5 – 29.5	22.5 – 29.5	22.5 – 29.5	22.5 – 29.5	22.5 – 29.5	22.5 – 29.5	Se
16.5 – 19	16.5 – 19	16.5 – 19	16.5 – 19	17 – 19.5	17 – 19.5	17 – 19.5	17 – 19.5	Se
R4°	R4°	R4°	R4°	R4°	R4°	R4°	R4°	Se
18.5	18.5	19	19	19	19	19.5	19.5	Ba
18.5	18.5	22	22	19	19	22.5	22.5	В
95° – 102°	95° – 102°	95° – 102°	95° – 102°	95° – 102°	95° – 102°	95° – 102°	95° – 102°	Ва
NA	NA	NA	NA	NA	NA	NA	NA	Lu
26	26	26	26	26	26	26	26	Ва
1 yd	1 yd	1 yd	1 yd	2 yd	2 yd	2 yd	2 yd	C

# HxWxD) xWxD) Veight ng Weight /idth eight epth (optional) ngle /idth leight ngle ar Range iameter ardage

# How to Specify

# **Series Code**

U4ia U4ia® Stool

Low Mesh Back (22h x 18w)

Select a Back

- Mid Mesh Back
- Low Uph. Back (22.5h x 18.5w)
- Mid Uph. Back (25.5h x 19.25w)

# Select a Seat

- 6 Medium Seat (19.5w x 18d)
- 7 Large Seat

#### 1 4" Adjustable \$150 w/Pivot 2 Lateral Sliding \$140 3 "Adjustable \$75 4 Swing \$295

Select an Arm pg 20

0 4" Adjustable

- 5 No Arms \$0 6 C Loop \$75
- 7 Chrome Loop 9 5-way \$150 Adjustable

# Select a Mech pg 21

1 Basic

\$125

\$75

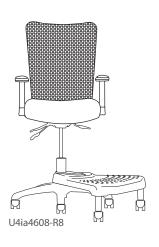
8

\$25

\$25

\$25

- 8 Standard w/seat slider
- 9 Deluxe-tilt w/seat slider

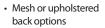


U4ia

**Features** 

# 6

# Add option code after model U4ia4608 -



- · Passive weight dispersion design
- · Generous foam for optimal comfort
- Back height not available

# Standard Features

- CO **Carpet Casters**
- 26" Black Base **B0**
- 8" Cylinder
- Black Blurr Mesh

- General F Fring® Footrest \$50 Only available on (B0) N-dulgent® Memory \$75 Foam
  - Seat only N2 TheraGel™ \$150 Memory Foam Seat only
  - **Z1** Connexion™ Arm \$750 Not available w/(6) & (7) arm

NR Non-removable upholstered back Only available on (5) or (6) back

# **Mesh Color**

- M0 Black Blurr \$0 M1 London (Navy) \$25 M2 Cognac (Red) \$25
- M3 Mocha (Brown) M4 Ivory
- Skins not available on Quick Ship

M5 Silver

Ultraleather™

S1 Grade C or 1 \$100 S2 Grade 2 \$250 55 Ultraleather™ \$250 **SU** Stitched \$275

# Casters/Glides

\$0 **(1)** Carpet Casters **C1** Hard Floor Casters \$25 **Q** Glides \$25

# Bases

BO 26" Black \$0 **B6** 26" Polished \$140 Aluminum

# **Chair Cylinders**

L1 3" Cylinder \$0 L2 4" Cylinder L3 5" Cylinder \$0

# **Stool Cylinders**

L4 8" Cylinder	\$0
L5 10" Cylinder	\$0
7" Cylinder	\$0

# Footrings for stool cylinders only

R1 18" Black Plastic	\$60
R2 20" Chrome	\$80

# NeXtep® for stool cylinders only

R8 8" w/Casters	\$185
R10 10" w/Casters	\$185
R18 8"/10" w/Casters	\$295
RW8 Wide 8" w/Casters	\$295
RW10 Wide 10" w/Casters	\$295

For additional stool options see page 65

Also available w/Glides











Grade 3
Grade 4
Grade 5
Grade 6

DCE215	DCE211
\$290	\$320
\$300	\$330
\$350	\$380
\$400	\$430
\$450	\$480
\$735	\$765
\$835	\$865

Chair (H x W x D)
Box (H x W x D)
Chair Weight
Shipping Weight
Seat Width
Seat Height
Seat Depth
Back Width
Back Height
Arm Width
COM Yardage

33 x 19 x 21.5	33 x 23.5 x 21.5
24 x 23 x 35	24 x 23 x 35
19 lbs	20 lbs
29 lbs	30 lbs
18	18
18.5	18.5
18	18
19	19
15.5	15.5
NA	21
2 yd	2 yd



# Add option code after model DCE211-\_\_-\_-

General				
(6	Optional Casters Set of 4	\$30	CBL000 Transport Dolly	\$400
CBL005	Ganging Device	\$30		

# N∙side™



# Add option code after model NSID111-\_\_-\_-

Genera	I			
66	Optional Casters Set of 4	\$30	<b>(BL000</b> Transport Dolly	\$400
CBL002	Ganging Device 2 per set	\$30		



NSID115



QS	Grade
	Grade
	Grade
	Grade
	Grade

Grade 4
Grade 5
Grade 6

\$400	\$420
\$410	\$430
\$460	\$480
\$510	\$530
\$560	\$580
\$845	\$865
\$945	\$965

Chair (H x W x D)
Box (H x W x D)
Chair Weight
Shipping Weight
Seat Width
Seat Height
Seat Depth
Back Width
Back Height
Arm Width
COM Yardage

32 x 20.25 x 24	32 x 22.5 x 24
35 x 23 x 24	35 x 23 x 24
19 lbs	20 lbs
29 lbs	30 lbs
18.75	18.75
18.5	18.5
20	20
19	19
15	15
NA	20.5
2 yd	2 yd

# **Embrace Guest™**





EMC020	EMC022
\$595	\$695
\$605	\$705
\$695	\$795
\$785	\$885

Pulled Fabric Standard
Grade C
Grade 1
Grade 2
Grade 3

EMC020	EMC022
\$785	\$885
\$805	\$905
\$995	\$1,095
\$1,040	\$1,140
\$1,140	\$1,240

Pillow Top Standard	
Grade 4	
Grade 5a − (Black Natural™)	QS
Grade 5b − (Ultraleather™ Black)	
Grade $5c$ − (Ultraleather <sup>™</sup> Color)	
Grade 6 – (Madras Leather™)	

38.5 x 25 x 28	38.5 x 25 x 28
30 x 28 x 47	30 x 28 x 47
49 lbs	49 lbs
59 lbs	59 lbs
21	21
20	20
20.5	20.5
6	6
21	21
20	20
NA	NA
NA	8
NA	20.5
20	20
2 yd	2 yd
4 yd	4 yd

Chair (H x W x D) Box (H x W x D) Chair Weight Shipping Weight Seat Width Seat Height Seat Depth Seat Angle Back Width Back Height Back Angle Arm Height Arm Width Base Diameter COM Yardage – Pulled Fabric COM Yardage – Pillow Top



# Add option code after model EMC022-

# General

FP Fabric Pillow Top Grade C, 1, 2 & 3 only \$225











\$1,250

\$1,300

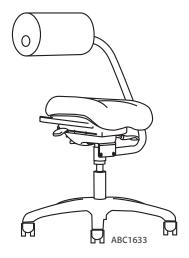
Grade 1 Grade 2

ABC1333	ABC1533	ABC163
\$1,090	\$1,120	\$1,200
\$1,140	\$1,170	\$1,250

ABC1633	ABC1733

Chair (H x W x D)
Box (H x W x D)
Chair Weight
Shipping Weight
Seat Width
Seat Height
Seat Depth
Seat Angle
Base Diameter
COM Yardage

| 37 x 28 x 28     |
|------------------|------------------|------------------|------------------|
| 35 x 25.5 x 17.5 |
45 lbs	49 lbs	47 lbs	47 lbs
55 lbs	59 lbs	57 lbs	57 lbs
22	19	23	23
21 – 26	20 – 24	22 – 27	22 – 27
17	16	18	18
R1° – F16°	R1° – F16°	R1° – F16°	R1° – F16°
26	26	26	26
NA	NA	NA	NA



# How to Specify

Series Code	Select a Back	Select a Seat	Arm	Mech
ABC AbChair®	<ul> <li>1 Urethane AbRest™</li> <li>2 Upholstered AbRest™</li> </ul>	<ul> <li>3 Medium Seat (22wx17d)</li> <li>5 Urethane Seat (19wx16d)</li> <li>6 Medium Seat, Moderate Contour (23wx18d)</li> <li>7 Medium Seat, Deep Contour (23wx18d)</li> </ul>	3 Black Arm	3 Tilt w/Seat Slider
ABC	1	3	3	3



\$60

\$80

\$185

\$185

\$295 \$295

\$295









ABC2333	ABC2533	ABC2633	ABC2733
\$1,090	\$1,120	\$1,200	\$1,250
\$1,140	\$1,170	\$1,250	\$1,300

Grade 1 Grade 2

| 37 x 28 x 28     |
|------------------|------------------|------------------|------------------|
| 35 x 25.5 x 17.5 |
45 lbs	49 lbs	47 lbs	47 lbs
55 lbs	59 lbs	57 lbs	57 lbs
22	19	23	23
21 – 26	20 – 24	22 – 27	22 – 27
17	16	18	18
R1° – F16°	R1° – F16°	R1° – F16°	R1° – F16°
26	26	26	26
1 yd	1 yd	1 yd	1 yd

Chair (H x W x D) Box (H x W x D) Chair Weight Shipping Weight Seat Width Seat Height Seat Depth Seat Angle Base Diameter COM Yardage

# Features

# Standard Features

- · Adjustable seat height, depth, angle & tension
- Adjustable AbRest<sup>™</sup> height
- 4-Way pillow rotation
- AbRest<sup>™</sup> swivel/pivot

C1	Hard Floor Casters
BO	26" Black Base

5'

Hard Floor Casters	CR Cleanroom to Class
26" Black Base	<b>100</b> Only available on
5" Cylinder	urethane AbRest™
	E ESD
	For availability contact
	cs@nn-us com

General

cs@rip as.com	
Casters/Glides	
C1 Hard Floor Casters	\$0
C2 Glides	\$0
3 Hard Floor Brake/In	\$185
C4 Hard Floor Brake/Out	\$60

Add option code after model ABC1333 -

\$120

\$290

Bases		Footrings for stool cylinder	s only	
<b>B0</b> 26" Black	\$0	R1 18" Black Plastic	\$6	
B9 28" Chrome	\$160	R2 20" Chrome	\$8	
B22 22" Black	\$0	NeXtep® for stool cylinders only		
Cylinders		R8 8" w/Casters	\$18	
L3 5" Cylinder	\$0	R10 10" w/Casters	\$18	
L4 8" Cylinder	\$55	R18 8"/10" w/Casters	\$29	
,		RW8 Wide 8" w/Casters	\$29	
		RW10 Wide 10" w/Casters	\$29	
		Also available w/Glides		

For additional stool options see page 65





# Adapta™ Stool



42 x 26 x 26

24 x 28 x 26

32 lbs

42 lbs

21.5 - 28.5

14.5 – 16 R4°

19.5

20.5

100°

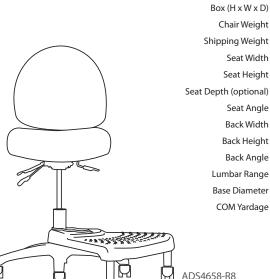
2.75

26

2 yd

22

Chair (H x W x D) 38.5 x 26 x 26  $38.5 \times 26 \times 26$ 42 x 26 x 26 24 x 28 x 26 24 x 28 x 26 24 x 28 x 26 31.5 lbs 31.5 lbs 32 lbs 41.5 lbs 41.5 lbs 42 lbs 19.5 22 19.5 21.5 - 28.5 21.5 – 28.5 21.5 – 28.5 14.5 – 16 14.5 – 16 14.5 – 16 R4° R4° R4° 19 19.5 19 17 17 20.5 98° 98° 100° 2.75 2.75 2.75 26 26 26 2 yd 2 yd 2 yd



ADS4658-R8

# How to Specify

Series Code	Select a Back	Select a Seat	Select an Arm	pg 20	Select a Mech pg 21
ADS Adapta™	4 Low Back (16h x 18.5w) 5 Mid Back (20h x 19.25w)	6 Medium Seat (19.5w x 18d) 7 Large Seat (22w x 18d)	<ul><li>4" Adjustable</li><li>4" Adjustable w/Pivot</li></ul>	\$125 \$150	<ul><li>1 Basic</li><li>8 Standard w/seat slider</li></ul>
	(2011 X 19.25W)	122W X 10U1	2 Lateral Sliding	\$140	9 Deluxe-tilt
			3 3" Adjustable	\$75	w/seat slider
			4 Swing	\$295	
			5 No Arms	\$0	
			6 C Loop	\$75	
			7 Chrome Loop	\$75	
			9 5-way Adjustable	\$150	
ADS	5	6	3		8

# Adapta™ Stool

	Sta	andard			L	Deluxe-tilt		_
ADS4658	ADS4758	ADS5658	ADS5758	ADS4659	ADS4759	ADS5659	ADS5759	
\$730	\$780	\$830	\$880	\$750	\$800	\$850	\$900	Grade C
\$740	\$790	\$840	\$890	\$760	\$810	\$860	\$910	Grade 1
\$790	\$840	\$890	\$940	\$810	\$860	\$910	\$960	Grade 2
\$840	\$890	\$940	\$990	\$860	\$910	\$960	\$1,010	Grade 3
\$890	\$940	\$990	\$1,040	\$910	\$960	\$1,010	\$1,060	Grade 4
\$1,175	\$1,225	\$1,275	\$1,325	\$1,195	\$1,245	\$1,295	\$1,345	Grade 5
\$1,275	\$1,325	\$1,375	\$1,425	\$1,295	\$1,345	\$1,395	\$1,445	Grade 6

40 x 26 x 26	40 x 26 x 26	43 x 26 x 26	43 x 26 x 26	40 x 26 x 26	40 x 26 x 26	43 x 26 x 26	43 x 26 x 26
24 x 28 x 26							
40 lbs	40 lbs	40.5 lbs	40.5 lbs	40 lbs	40 lbs	40.5 lbs	40.5 lbs
50 lbs	50 lbs	50.5 lbs	50.5 lbs	50 lbs	50 lbs	50.5 lbs	50.5 lbs
19.5	22	19.5	22	19.5	22	19.5	22
22.5 – 29.5	22.5 – 29.5	22.5 – 29.5	22.5 – 29.5	22.5 – 29.5	22.5 – 29.5	22.5 – 29.5	22.5 – 29.5
15 – 17.5	15 – 17.5	15 – 17.5	15 – 17.5	15 – 17.5	15 – 17.5	15 – 17.5	15 – 17.5
R3°	R3°	R3°	R3°	R4°	R4°	R4°	R4°
19	19	19.5	19.5	19	19	19.5	19.5
16.5 – 19	16.5 – 19	21 – 23.5	21 – 23.5	16.5 – 19	16.5 – 19	21 – 23.5	21 – 23.5
97° – 105°	97° – 105°	97° – 105°	97° – 105°	97° – 105°	97° – 105°	97° – 105°	97° – 105°
2.75	2.75	2.75	2.75	2.75	2.75	2.75	2.75
26	26	26	26	26	26	26	26
2 yd							

General

Chair (H x W x D)
Box (H x W x D)
Chair Weight
Shipping Weight
Seat Width
Seat Height
Seat Depth (optional)
Seat Angle
Back Width
Back Height
Back Angle
Lumbar Range
Base Diameter
COM Yardage

# **Features**

# Standard Features

# Add option code after model ADS5638 -\_\_\_

- ESD & Cleanroom options available
- Optional NeXtep® platform with depth adjustments
- C1 Hard Floor Casters
- B0 26" Black Base
- L4 8" Cylinder

Cit	Cleanroom to Class 100	\$120
E	ESD For availability contact cs@np-us.com	\$290
F	Fring® Footrest Only available on (B0)	\$50
Cast	ers/Glides	
C1	Hard Floor Casters	\$0
	Hard Floor Casters Glides	\$0 \$0
Q		\$0
3	Glides	\$0

# Bases

BO 26" Black	\$0
B3 26" Spider Ring w/ Glides Special shipping required	\$145
B6 26" Polished Aluminum	\$140
B9 28" Chrome	\$160
B12 28" Black	\$110
B20 25" Spider Ring w/Glides Special shipping required	\$145

# **Chair Cylinders**

L1 3" Cylinder	\$0
L2 4" Cylinder	\$0
L3 5" Cylinder	\$0

# Stool Cylinders

6(
6(
6(

# Footrings for stool cylinders only

R1 18" Black Plastic	\$60
R2 20" Chrome	\$80

# NeXtep® for stool cylinders only

R8 8" w/Casters	\$185
R10 10" w/Casters	\$185
R18 8"/10" w/Casters	\$295
RW8 Wide 8" w/Casters	\$295
RW10 Wide 10" w/Casters	\$295
Also available w/Glides	

For additional stool options see page 65







NCUGG1 \$360



Chair (H x W x D) 38 x 26 x 26 35 x 25.5 x 17.5 Box (H x W x D) Chair Weight 22 lbs Shipping Weight 32 lbs Seat Width 18 Seat Height 15-20 Seat Depth 16.5 - 19 R9° Seat Angle Back Width 16.25 Back Height 14.5 - 18 95° - 100° Back Angle Lumbar Range NA Base Diameter 26

# **Features**

- 3 active adjustments
- · Concave low back
- · Contoured, waterfall seat
- Textured urethane seat & back
- · Wide variety of stool packages
- Urethane is resilient to harsh environments

# Standard Features

- Hard Floor Casters
- 26" Black Base B0
- 5" Cylinder

# How to Specify

Series Code	Back
NCU Geo™	G Geo Urethane (12.5h x 16.25w)
NCU	G

Seat Geo Urethane (18w x 17.5d) G

Mech 1 Basic

1

# Add option code after model NCUGG1-

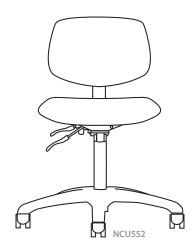
General		Bases		Stool Cylinders	
CR Cleanroom to Class 100	\$70	B0 26" Black	\$0	L4 8" Cylinder	\$55
F Fring® Footrest	\$50	<b>B6</b> 26" Polished Aluminum	\$140	L5 10" Cylinder	\$55
Only available on (B0)		B9 28" Chrome	\$160	L7 7" Cylinder	\$55
		B12 28" Black	\$110		
Casters/Glides		B20 25" Spider Ring w/Glides	\$145	Footrings for stool cylinders only	
C1 Hard Floor Casters	\$0	Special shipping required		R1 18" Black Plastic	\$60
C Glides	\$0	B3 26" Spider Ring w/Glides	\$145	R2 20" Chrome	\$80
G Hard Floor Brake/In	\$185	Special shipping required		20 Chrome	300
C4 Hard Floor Brake/Out	\$60	Chair Cylinders		NeXtep® for stool cylinders only	
		L1 3" Cylinder	\$0	R8 8" w/Casters	\$185
		L2 4" Cylinder	\$0	R10 10" w/Casters	\$185
		L3 5" Cylinder	\$0	R18 8"/10" w/Casters	\$295
				RW8 Wide 8" w/Casters	\$295
				RW10 Wide 10" w/Casters	\$295
				Also available w/Glides	

For additional stool options see page 65



QS Urethane

32 x 26 x 26	32 x 26 x 26	32 x 26 x 26	Chair (H x W x D)
28 x 26 x 24	28 x 26 x 24	28 x 26 x 24	Box (H x W x D)
41 lbs	41 lbs	41 lbs	Chair Weight
51 lbs	51 lbs	51 lbs	Shipping Weight
19	19	19	Seat Width
15-20	15 – 20	15 – 20	Seat Height
17.5 – 20	18	18	Seat Depth
R5°	R5°	F7°-R4°	Seat Angle
17	17	17	Back Width
16.25	14.5 – 18.5	14.5 – 18.5	Back Height
103°	90° – 120°	105° – 136°	Back Angle
16-20	16-20	16-20	Lumbar Range
26	26	26	Base Diameter



# **Features**

# **Standard Features**

How to Specify

• Passive weight dispersion design

• Urethane is resilient to

harsh environments

- Hard Floor Casters
- 22" Black Base
- 5" Cylinder

NCU Graphite™ NCU

**Series Code** 

Back 5 Flat Urethane (12h x 17w)

5

Seat 5 Flat Urethane (19w x 18d) 5

For additional stool options see page 65

Select a Mech

- 1 Basic 2 Standard
- 3 Deluxe-tilt

2

# Add option code after model NCU552-

General		Chair Cylinders	Chair Cylinders		Footrings for stool cylinders only	
CR Cleanroom to Class 100	\$70	L1 3" Cylinder	\$0	R1 18" Black Plastic	\$60	
F Fring® Footrest	\$50	L2 4" Cylinder	\$0	R2 20" Chrome	\$80	
Only available on (B0)  HD Heavy Duty	\$100	L3 5" Cylinder \$0		NeXtep® for stool cylinders only		
, , , , , ,		Stool Cylinders		R8 8" w/Casters	\$185	
Casters/Glides		L4 8" Cylinder	\$55	R10 10" w/Casters	\$185	
C1 Hard Floor Casters	\$0	L5 10" Cylinder	\$55	R18 8"/10" w/Casters	\$295	
<b>Q</b> Glides	\$0	,		RW8 Wide 8" w/Casters	\$295	
G Hard Floor Brake/In	\$185	7" Cylinder	\$55	RW10 Wide 10" w/Casters	\$295	
C4 Hard Floor Brake/Out	\$60	Arms		Also available w/Glides		
Bases		A0 4" Adjustable	\$140			
BO 26" Black	\$0	A2 T Arms	\$90			
B6 26" Polished Aluminum	\$140	A3 3" Adjustable	\$90			
B9 28" Chrome	\$160	A5 Friction Tracker	\$475			
B12 28" Black	\$110	A6 4" Adjustable Extended Height	\$190			
B20 25" Spider Ring w/Glides Special shipping required	\$145	A8 Friction Tracker Extended Height	\$525			
B3 26" Spider Ring w/Glides Special shipping required	\$145			For additional stool options see pag	ne 65	





# Stratus™ Upholstered



Grade 1

QS Grade 2

Chair (H x W x D)

Box (H x W x D)

Chair Weight

Shipping Weight

Seat Width

Seat Height

Seat Depth

Seat Angle

Base Diameter

COM Yardage

15.5 x 22 x 22	15.5 x 22 x 22	15.5 x 22 x 22	16 x 22 x 22	16 x 22 x 22	15.5 x 22 x 22	15.5 x 22 x 22	15.5 x 22 x 22
11 x 25 x 25	11 x 25 x 25	11 x 25 x 25	11 x 25 x 25	11 x 25 x 25	11 x 25 x 25	11 x 25 x 25	11 x 25 x 25
16 lbs	18 lbs	18 lbs	14 lbs	14 lbs	16 lbs	18 lbs	18 lbs
26 lbs	28 lbs	28 lbs	24 lbs	24 lbs	26 lbs	28 lbs	28 lbs
19	19.5	22.5	16	16	19	19.5	22.5
15.5 – 20.5	15.5 – 20.5	15.5 – 24.5	16-21	16-22	15.5 – 20.5	16-21	15.5 – 20.5
17.5	18.5	19.5	16	16	17.5	18.5	19.5
R3°	R3°	R3°	NA	NA	F 5° – R 17.5°	F 4° – R 17°	F 4° – R 17°
22	22	22	22	22	22	22	22
1 yd	1 yd	1 yd	1 yd	1 yd	1 yd	1 yd	1 yd

# **Features**

- Passive weight dispersion design
- Generous foam for optimal comfort

# **Standard Features**

Hard Floor Casters

22" Black Base

5" Cylinder

# How to Specify

# Series Code NBF Stratus™ Upholstered

0 Backless

0

1 Small Seat (19w x 18d) 2 Medium Seat (20w x 19d) 3 Large Seat (23w x 20d) 7 Round (16w x 16d)

Select a Seat

# Select a Mech

- 4 Basic
  5 Ring
- Only available on (7) seat

  6 Tilt
- 6 Tilt Not available on (7) seat

6

Add option code after model NBF026-\_\_-

**NBF** 

#### General **Bases Stool Cylinders** CR Cleanroom to Class 100 \$120 \$0 B0 26" Black L4 8" Cylinder \$55 B3 26" Spider Ring w/Glides \$290 \$145 L5 10" Cylinder \$55 For availability contact Special shipping required L7 7" Cylinder \$55 cs@np-us.com **B6** 26" Polished Aluminum \$140 F Fring® Footrest \$50 B9 28" Chrome \$160 Footrings for stool cylinders only Only available on (B0) B10 18" Tool Tray \$185 R1 18" Black Plastic \$60 **B12** 28" Black \$110 Casters/Glides R2 20" Chrome \$80 **B20** 25" Spider Ring w/Glides \$145 **1** Hard Floor Casters \$0 Special shipping required NeXtep® for stool cylinders only **Q** Glides \$0 B22 22" Black \$0 R8 8" w/Casters \$185 3 Hard Floor Brake/In \$185 **Chair Cylinders** R10 10" w/Casters \$185 C4 Hard Floor Brake/Out \$60 L1 3" Cylinder \$0 R18 8"/10" w/Casters \$295 **C** Single Wheel Industrial \$60 L2 4" Cylinder \$0 RW8 Wide 8" w/Casters \$295 Hard floor L3 5" Cylinder \$0 RW10 Wide 10" w/Casters \$295 Also available w/Glides

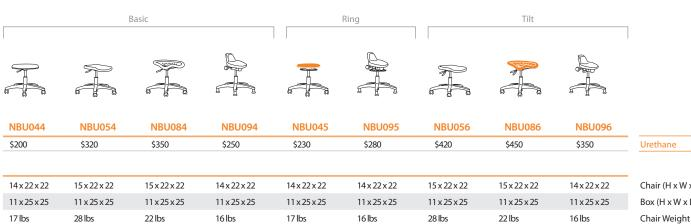
For additional stool options see page 65

# Stratus™ Urethane

Urethane

Chair (H x W x D) Box  $(H \times W \times D)$ 

Shipping Weight Seat Width Seat Height Seat Depth Seat Angle Base Diameter COM Yardage



14 x 22 x 22	15 x 22 x 22	15 x 22 x 22	14 x 22 x 22	14 x 22 x 22	14 x 22 x 22	15 x 22 x 22	15 x 22 x 22	14 x 22 x 22
11 x 25 x 25	11 x 25 x 25							
17 lbs	28 lbs	22 lbs	16 lbs	17 lbs	16 lbs	28 lbs	22 lbs	16 lbs
27 lbs	38 lbs	32 lbs	26 lbs	27 lbs	26 lbs	38 lbs	32 lbs	26 lbs
14	19	19	12.5	14	12.5	19	19	12.5
14-19	15 - 20.5	15-20	13 - 18	14-19	14-19	15 - 20	15-20	14-19
14	18	13.5	9	14	9	18	13.5	9
R 0°	R7°	R 2.5°	R4°	R0°	R4°	F 2°-R 14°	F 2.5° - R 10°	F4°-R9°
22	22	22	22	22	22	22	22	22
NA	NA							

# **Features**

· Passive weight dispersion design

General

• Urethane is resilient to

harsh environments

# **Standard Features**

Hard Floor Casters

B22 22" Black Base

5" Cylinder

# How to Specify

# Series Code

NBU Stratus™ Urethane

# **Back** 0 Backless

# Select a Seat 4 Round Urethane

- $(14w \times 14d)$ 5 Flat Urethane (19w x 18d)
- 8 Tractor Urethane (19w x 13.5d)
- 9 Prop Urethane  $(13w \times 8.5d)$

# Select a Mech 4 Basic

- 5 Ring Not available on (5) or (8) seat
- 6 Tilt Not available on

(4) seat

**NBU** 

\$0

# 0

# Add option code after model NBU084-

\$70

F Fring® Footrest Only available on (B0)	\$50
Casters/Glides	
C1 Hard Floor Casters	\$0
C Glides	\$0
3 Hard Floor Brake/In	\$185
C4 Hard Floor Brake/Out	\$60
C5 Single Wheel Industrial  Hard floor	\$60

CR Cleanroom to Class 100

Bases	
BO 26" Black	\$0
B3 26" Spider Ring w/Glides Special shipping required	\$145
B6 26" Polished Aluminum	\$140
B9 28" Chrome	\$160
B10 18" Tool Tray	\$185
B12 28" Black	\$110
B20 25" Spider Ring w/Glides Special shipping required	\$145
B22 22" Black	\$0
Chair Cylinders	
L1 3" Cylinder	\$0
L2 4" Cylinder	\$0

tool Cylinders	
L4 8" Cylinder	\$55
L5 10" Cylinder	\$55
L7 7" Cylinder	\$55

8

Footrings for stool cylinders only	
R1 18" Black Plastic	\$60
R2 20" Chrome	\$80
NeXtep® for stool cylinders only	
R8 8" w/Casters	\$185

ior scoor cymracis only	
R8 8" w/Casters	\$185
R10 10" w/Casters	\$185
R18 8"/10" w/Casters	\$295
RW8 Wide 8" w/Casters	\$295
RW10 Wide 10" w/Casters	\$295
Also available w/Glides	

For additional stool options see page 65





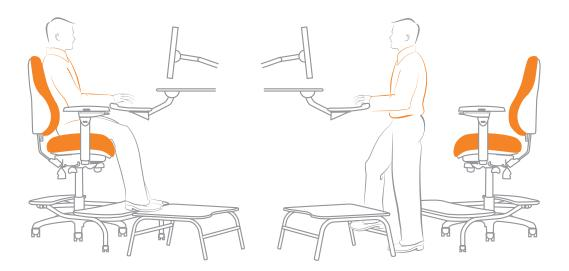
L3 5" Cylinder

# N·tune® Seating System

# Start of a Revolution

N-tune® is all about raising desk heights from 29" to 40" and then raising the chair to stool height, allowing users to easily transition between sitting and standing throughout the workday. Not only does this help alleviate the pains of a sedentary workday, the overall health benefits it provides are immense as well.

By standing, instead of sitting, for just 2 hours throughout an average workday, you can burn an extra 280 calories, translating into improvements in BMI, cholesterol, blood pressure levels and many other positive health outcomes.





# N·tune® Setup — Good

- U4ia® with up to 14 adjustable features
- Single platform, depth adjustable 10" NeXtep®
- • N-position<sup>™</sup> with 10" platform for sitting & 6" foot rail for standing
- N·position™ supports up to 400 lbs



## N·tune® Setup — Better

- Cozi® with up to 14 adjustable features
- Dual platform, depth adjustable 8"/10" NeXtep® Combo
- N·position™ with 10" platform for sitting & 6" foot rail for standing
- N·position<sup>™</sup> supports up to 400 lbs

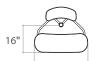


# N·tune® Setup — Best

- 8000 Series with up to 16 adjustable features
- Safe & easy entering & exiting with N·step™
- N-position™ with 10" platform for sitting & a 6" foot rail for standing
- N·position<sup>™</sup> supports up to 400 lbs

# SIOOIS

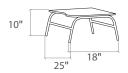
# N∙step™





- Safe & easy entering & exiting of stool
- Wide platform for comfortable & ergonomic positioning of the feet & leg support
- 10" high platform
- Locking casters
- Supports up to 400 lbs

Т3	(Silver Legs)	\$495
T4	(Black Leas)	\$495

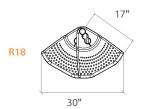


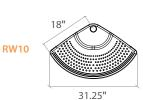
# N·position™

- Wide platform for comfortable & ergonomic positioning of the feet & leg support
- Top surface provides extra surface area (10" above ground) to support legs while sitting
- 6" foot rail provides alternative foot position while standing
- Supports up to 400 lbs

**F3** (Silver Legs) \$395 **F4** (Black Legs) \$395







# **NeXtep®**

- Adjustable depth (13", 15" & 17") from cylinder
   Not available on Wide NeXtep®
- Wide platform for comfortable & ergonomic positioning of the feet & leg support
- Strong, stable step for entering & exiting the stool
- Supports up to 400 lbs



	w/	Glides	w/Locking Casters	
8"	R7	\$135	R8	\$185
10"	R9	\$135	R10	\$185
12"	R11	\$135	R12	\$185
8"/10" Combo	R17	\$235	R18	\$295
10"/12" Combo	R21	\$235	R22	\$295
Wide 8" Platform	RW7	\$235	RW8	\$295
Wide 10" Platform	RW9	\$235	RW10	\$295
Wide 10" Platform	RW9	\$235	RW10	\$295

Only available with Neutral Posture stools.

# Footrings/Footrests



# 18" Black Plastic Footring

- Flat surface
- Height adjustable

**R1** \$60



# 20" Chrome Footring

- Height adjustable
- · Twist/spin tightening

**R2** \$80



# Fring® w/Base

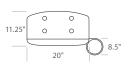
- Raised massage bumps provide a gentle rub to shoeless feet
- Aids shorter workers with a slightly higher "floor"

**FRF** \$175

# **Keyboard Trays/Arms**



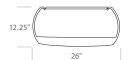






- Straights, corners & natural keyboards
- Anti-skid neoprene pads hold keyboard securely in place

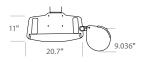
\$155





- Straight
- Urethane over steel plate
- Includes mouse surface

\$230





- Straight
- 20" "green" tray
- Height adjustable tilt & swivel mouse
- Gel filled palm rest \$325

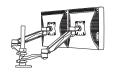


- Straight
- 20" phenolic tray
- · Height adjustable tilt & swivel mouse
- Gel filled palm rest

\$325

# **Easy Combos**

	11	43 – SofTouch™	52	21
Leverless (A)	526F	E200 A42 \$440	Engrape 2 SE25	Form A21 SERE
	<b>Easy A11</b> \$365	<b>Easy A43</b> \$440	<b>Easy A52</b> \$535	Easy A21 \$535
Sit/Stand (C)				
	<b>Easy C11</b> \$385	<b>Easy C43</b> \$460	<b>Easy C52</b> \$555	Easy C21 \$555
Econo (E)	Easy E11 \$315	<b>Easy E43</b> \$390	<b>Easy E52</b> \$485	Easy E21 \$485
Dual Indicator (U)	Easy U11 \$400	Easy U43 \$475	<b>Easy U52</b> \$570	Easy U21 \$570



#### **Monitor Arms**

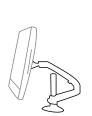
## Boost™ Monitor Arm

- Yields 13" of vertical movement & 24" of extension
- Supports monitors weighing up to 20 lbs
- Effortlessly position two monitors at the same height on a single post
- Easily attach two arms on a single post without additional brackets
- Install three or more arms with an optional cross bar
- Convenient keyhole slots to effortlessly install monitor onto mounting plate
- Panel, slat wall & desk mounting options Note: For multi-screen solutions, contact cs@np-us.com

Black

\$455

\$525



# KCG-110S Silver \$455 Double Arm KCG-110DB Black \$899 KCG-110DS Silver \$899 Wall Mount KCG-WMB Black \$525

Silver

# KCG-WMS Freedom Arm

Single Arm KCG-110B

- Black base
- Includes: Vesa plate aluminum articulating arm & desk clamp base
- Tilt: Up 90°, Down 45°
- Pan: 180°; Rotation: 360°
- Offers 14" of dynamic onetouch height adjustment
- Full extension range of 23.4"

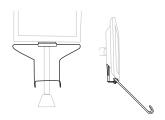
918001 S	ilver	\$49!
----------	-------	-------

# **Sit/Stand Monitor Arm**

- Sturdy aluminum construction with vesa compatibility
- Width & depth adjustable fasteners
- Convenient pull handle

KCG-SSB	Black	\$575
KCG-SSS	Silver	\$575





12.38

25.69"



# **Document Holder (Attachment Only)**

- Ergonomically correct viewing position of documents for computer users
- Easy adjustment to ensure a comfortable viewing angle
- · Helps keep work surface clear
- · Stores out of the way when not in use

iPad Holde	er (Attachment	Only)
160237	Silver	\$185
160236	Black	\$185

- High quality steel construction
- · Neoprene padding for snug iPad fit
- Inset & concealed bolts create seamless finish on face plate

160234	Black	\$175
160235	Silver	\$175



# **Monitor Arm Attachments**

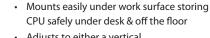
### **Laptop Holder (Attachment Only)**

- Sturdy aluminum construction with vesa compatibility
- · Width & depth adjustable fasteners
- Convenient pull handle

160231	Black	\$195
160233	Silver	\$195

# **CPU Holders**

## **CPU Holder**



- Adjusts to either a vertical or horizontal position
- Adjustable width of 5.5" 9.8"& height of 15.5" 20"

VCPUF	\$17
-------	------

# **CPU Holder w/Strap**

- CPU retracts on a 17" track & swivels to allow full accessibility & easy storage
- Accommodates CPU weighing up to 75 lbs & measuring 64" in perimeter
- Installation is quick & easy as straps adjust & fasten with buckles
- Soft touch anti-slip pads

VCPU \$195

# **Accessories**

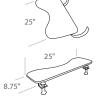
## StandUp®

- Retrofits between most existing keyboard trays & keyboard arms
- Mounts directly to work surface without keyboard arm
- Additional 2" 11" height adjustment
- Infinite range positioning
- \$50 discount when ordered with any Easy Combo



# Forearm Supports

- Alleviates shoulder, neck & body burden
- Promotes good posture & ergonomic sitting
- · Lightweight & portable



8.75





w/Hooks	
w/Screws	
	50244

## Adjustable Footrest

- Easy adjustment, folding support legs provide platform
- Tilt angles of 6°, 12°, 16° & 25°
- Provides support for the 5<sup>th</sup> percentile female
- Footrest surface covered by anti-fatigue rubber mat

FR16 \$175



5 day Quick Ship

tent		

Neutral Posture Chair	U.S. Patent #4,552,404
AbStool®	U.S. Patent #6,877,812
	U.S. Patent #7,104,606
360° Adjustable Arms	U.S. Patent #6,296,312
Adjustment Guide	U.S. Patent #D458,777
Balance™	U.S. Patent #D541,061
ElementAI®	U.S. Patent #D588,145
Fring® Footrest	U.S. Patent #6,142,571
	U.S. Patent #6,607,246
Inflatable Lumbar	U.S. Patent #6,220,663
	U.S. Patent #6,290,295
Keyboard Tray	U.S. Patent #D463,441
NeXtep®	U.S. Patent #7,036,886
N·Position™	U.S. Patent #D557,513
StandUp®	U.S. Patent #7,048,236
Cover for a	
Seating Device	U.S. Patent #D647,353

#### Certification

Other Patents Pending

Independent tests show that all Neutral Posture, Inc. (NP) chairs meet or exceed current ANSI/HFES 100-2007, ANSI/BIFMA and California 117 certification standards. Certain NP products meet California Technical Bulletin 133 and Task Intensive certification standards. All cylinders are rated Class 4 or better by UNI standards.

#### Design

NP reserves the right to make changes and improvements in design and materials and to discontinue parts and components at the discretion of NP's Quality Control Committee.

# Women's Business Enterprise (WBE)

This certification is administered by the Women's Business Enterprise National Council (WBENC) and is used by most large corporations to qualify potential vendors as credible diversity suppliers.

wbenc.org

# Women Owned Small Business (WOSB)

The SBA's WOSB Federal Contract Program provides greater access to federal contracting opportunities for WOSBs. The Program allows contracting officers to set aside specific contracts for certified WOSBs and helps federal agencies achieve the existing statutory goal of five percent of federal contracting dollars being awarded to WOSBs. Neutral Posture is certified as a WOSB by WBENC.

# Historically Underutilized Business (HUB)

The Texas Historically Underutilized Business (HUB) program encourages the use of HUBs in state procurement and provides information to minority and women-owned businesses on the state's procurement process.

#### ANSI/BIFMA

NP is a member of the Business and Institutional Furniture Manufacturer's Association (BIFMA). Tests developed by BIFMA and approved by the American National Standards Institute (ANSI) determine the strength and durability of seating in its everyday use. Although this testing does not serve as a warranty or guarantee, NP standard products within this price list meet or exceed applicable ANSI/BIFMA X5.1-2011, BIFMA G1-2001 and ANSI/HFES 100-2007 standards. Combinations of options added on to the standard products may not meet ANSI/BIFMA standards. Those combinations which do not meet ANSI/BIFMA standards are not available on GSA. For more information, contact the Customer Service Department at cs@np-us.com.

#### **GREENGUARD®** Certified

All NP products are certified by  $\mathsf{GREENGUARD}^{\otimes}$  for indoor air quality.

## **Custom Logos**

Neutral Posture can include your company, university, mascot, etc. as a custom logo in embroidery on most fabrics or in Cloud  $9^{\text{\tiny M}}$  selections. Contact cs@np-us.com for details and cost.

### Cleanroom to Class 100

Independent testing according to Federal STD 209E (correlates to ISO-14644C Class 5) confirms NP Cleanroom seating meets or exceeds Class 100 requirements. NP Cleanroom models are designed to prevent particulates in Cleanroom environments. In addition to top-quality vinyl upholstery, a HEPA filtration system in seat and backrest prevent particulate release.

Available Chairs:	Up Charge (List):
Cozi®	\$120
N·dure™	\$120
NPS5500-D1	\$120
NPS5600-D1	\$120
AbChair® (Urethane)	\$120
Adapta™	\$120
Stratus™ Upholstered	\$120
Stratus™ Urethane	\$70
Graphite™	\$70
Geo™	\$70

#### **CAL 133**

Almost every model in the NP family of seating products meets the specifications for California Technical Bulletin 117, the industry standard for upholstered furniture. Additionally, NP chairs can be upgraded to meet the more stringent, California Technical Bulletin 133 standard, which is required by the California Bureau of Home Furnishings and Thermal Insulation for contract seating used in public facilities.

## Standard CAL 133 Models and Options

Fabric/Vinyl	\$265 Up Charge (List)
Leather	Contact cs@np-us.com

Available Chairs	Options	Exceptions
5000 Series	All	Inflatable Lumbar
6000 Series	All	Inflatable Lumbar No Pillow Top All Headrests
8000 Series	All	Inflatable Lumbar All Headrests
Big & Tall	All	Inflatable Lumbar Arm Shroud Pillow Top All Headrests
AbChair®	All	Urethane AbRest™ Cleanroom
Cozi®	All	
Dice™	All	Arms
N∙dure™	All	
Right Chair®	All	
U4ia®	All	

NP can also utilize the COM for the CAL 133 upgrade if the material is an inherently flame retardant (FR) material, like Trevira® or Avora®. For large orders and corporate standards programs, NP can also facilitate a lab-supervised burn test for each chair/upholstery combination. These tests will be negotiated and supervised through NP's Engineering Department.

All models that comply with CAL 133 will be labeled accordingly on both the packing slip and the serial number description tag. Additionally, they will contain a label with the following notice:

Notice: This chair is manufactured in compliance with California Technical Bulletin 133 and meets the flammability requirements of the California Bureau of Home Furnishings.

# ElectroStatic Discharge (ESD) Seating

NP ESD models are tested to meet the requirements of today's ESD environment with conductive components and fabrics (1% carbon fiber with surface resistivity no greater than 1.3 x 106 ohms/sq. cm when test in accordance with ANSI/ESD STM12.1-2006). ESD chairs are an integral part of an effective ESD system that includes a conductive floor or mat to complete conductive path.

#### Upholstery:

· Conductive cloth or vinyl

# Options:

- 20" Footring
- Upholstered Back Outer
- 4" Height Adjustable Arms
- T Arms
- · Drag Chain

#### Features:

· Polished Aluminum Base

Available Chairs:	Up Charge (List):
5000 Series	\$290
6000 Series	\$290
8000 Series	\$290
AbChair®	\$290
Adapta™	\$290
Big & Tall	\$290
Cozi®	\$290
Cozi® Stool	\$290
N·dure™	\$290
Stratus™ Upholstered	\$290
XSM™ – Extra Small	\$290

Up charge added to graded price. Many other options and features available at an added charge. Please refer to page 70 for pricing.

# **ESD Order Form**

Client		
Contact Name		
Phone Number		
Fax Number		
Email Address		
City		
State		
Purchase Order Number		
Quantity		
Model #	List Price	
ESD Option – Per Chair	Up Charge	
Standard ESD Package (E)	\$290	
Upgrade to ESD fabric or vinyl		
Convert to equivalent ESD cylinder		
Convert to aluminum base		
Convert to equivalent ESD casters or glides		
Select Additional ESD Options		
Add conductivity to Upholstered Back Outer Only available on Neutral Posture® Series	(U) \$20	
Add upholstered pads with conductivity to 4" Adjustable Arms \$11		
Add conductivity to 20" Chrome Footring (R2)		
Drag chain Includes chain and conductivity	\$30	
Total ESD up charge per ch	air \$	

# **Available Chairs**

- 5000 Series
- 6000 Series
- 8000 Series
- AbChair®
- Adapta<sup>™</sup>
- Big & Tall
- Cozi®
- Cozi® Stool
- N·dure<sup>™</sup>
- Stratus<sup>™</sup> Upholstered
- XSM™ Extra Small

# eneral Info

# Customer's Own Material (COM) Form

Dealer Name	_
Contact Name	_
Address	Send completed form and sample yardage to:
City State Zip	
Phone Number	Attention: COM Department _ 3904 N. Texas Avenue
Fax Number	Bryan, Texas 77803 (979) 778-0502 or
Email Address	com@np-us.com
Client Name	We will make sure material is sent to the correct plant(s) for testing.
Fabric Source (Mill)	Preferred memo sample size is 12" $\times$ 12". Additional yardage may be required for testing.
	Please make sure fabric has been approved for CAL117
Fabric Patter Number	<ul> <li>flammability testing. Most industry fabrics have been tested and approved. NP may not use a fabric that has not been approved for CAL117.</li> </ul>
Fabric Color	NP will notify you of test results.
Backer Type (if any)	
Fabric Orientation	,
Attach a fabric sample with the correct orientation	All COM subject to NP testing and approval.  COM form must accompany fabric.
ТОР	
	If fabric is a stripe please select the correct orientation:
	│
	Is there a desired top?
	Yes No
	If so please specify.

воттом

# GSA Contract# GS-27F-0014Y Details

# 1a. Special Item Numbers Awarded:

SIN 711-18 Multipurpose seating
SIN 711-19 Stacking chairs and dollies
SIN 711-95 Installation services

SIN 711-2 Work surfaces, work stations, computer

Call Corporate Office

furniture and accessories

SIN 71-1 Packaged office

### 1b. Lowest Priced Item:

 SIN 711-18
 NCUGG1 Urethane - \$151.20

 SIN 711-19
 DCE215 Grade 1 - \$126.00

 SIN 711-95
 Not applicable

 SIN 711-2
 Call Corporate Office

# SIN 71-1 Ca 2. Maximum Order:

 SIN 711-18
 \$200,000.00

 SIN 711-19
 \$200,000.00

 SIN 711-95
 \$500.00

 SIN 711-2
 \$200,000.00

 SIN 71-1
 \$5,000,000.00

### 3. Minimum Order:

All SINs \$50.00

# 4. Geographic Coverage:

**CONUS & OCONUS** 

### 5. Point of Production:

3904 N. Texas Avenue, Bryan, Brazos County, Texas, USA

#### 6. Discount from List Price:

Discount from List Price 58%

# 7. Quantity Discounts:

No discount tiers have been negotiated.

# 8. Prompt Payment Terms: Net 30 Days

# 9. Government Purchase Cards Accepted:

Visa/Master Card

# 10. Foreign Item: None

## 11a. Time of Delivery:

5 – 90 days after receipt of order; average delivery is 15 days

## 11b. Expedited Delivery:

Items available for expedited delivery are noted in this price list. QS fabrics and colors available under the "Quick Ship" program are limited.

# 11c. Overnight and 2-day Delivery:

Available with an up charge — Contact Corporate Office

## 12. F.O.B. Points:

Destination/CONUS, within the 48 contiguous states and the District of Columbia. Port of embarkation for delivery to Alaska, Hawaii, Puerto Rico, the Virgin Islands and U.S. Government installations overseas.

# 13. Ordering Address:

Neutral Posture, Inc. attn: Order Entry/\* or dealer 3904 North Texas Avenue Bryan, TX 77803 979.778.0502 800.446.3746 fax 979.778.0408 oe@np-us.com

\* Authorized Dealers should be cited on order

# 14. Payment Address:

Neutral Posture, Inc. 3904 N. Texas Avenue Bryan, TX 77803

## 15. Warranty Provision:

Shown on page three (3) NP warrants to the original customer that the products it manufactures are free of defects in craftsmanship and materials found during normal usage in the warranty period. With prompt written notice, Neutral Posture shall repair or replace, at its option and cost, any products that fail to conform to the warranty with exception of items listed below.

This warranty does not apply to:

- · Damage caused by a carrier
- · Normal wear and tear
- · Defects caused by improper installation
- · COM or other third party materials applied to the products
- Products subjected to improper use and conditions
- Damage resulting from misuse, negligence, accident or alteration

# 16. Export Packing Charges:

All items are packed to Commercial Level C export pack. Packaging to other levels is outside the scope of this contract, but will be quoted upon request.

#### 17. Terms and Conditions of Government Purchase Card:

Government purchase cards will be accepted for purchases at prices shown in this authorized price list (No additional discount offered).

# Terms and Conditions Of Rental, Maintenance, and Repair: Not applicable

## 19. Terms and Conditions of Installation:

Installation and instruction are available from authorized dealers. Please contact your local NP Dealer for pricing.

# 20. Terms and Conditions of Repair Parts:

Repair parts are offered at the agreed upon discount from the NP repair parts price list in effect at the time the repair parts are ordered.

# 20a. Terms and Conditions for Any Other Services:

GSA has accepted all of our standard terms and conditions as noted on page 2-3 and 68-69.

# 21. List of Service and Distribution Points:

Not applicable

## 22. List of Dealers:

Please contact NP, or visit NeutralPosture.com for the name of your nearest authorized Dealer.

# 23. Preventive Maintenance: Not offered or applicable

# 24. Environmental Attributes:

Not applicable

# 25. Other Information:

 Tax Identification Number (TIN):
 74-2983577

 DUNS:
 61-0339723

 Cage Code:
 0UTL8

 CEC:
 61134982

 SIC/NAICS:
 2522/337214

## 26. CCR:

NP is registered with the Central Contractor Registration (CCR) database.

**NOTE:** It is mandatory that all Government purchase orders be made out to NP only. Local Dealers are not authorized to accept purchase orders, issue invoices, or receive payment of Government funds for these items without serious violation of this Federal Supply Schedule Contract.

# **GSA Contract Overview**

#### GSA Contract

We have had a contract with GSA for over 20 years and they continue to be our most favored customer.

NP is dedicated to helping government agencies meet their facilities and acquisition needs. NP is registered with the Central Contractor Registry (CCR) with ORCA certifications, has an assigned cage code of OUTL8 and is eligible to receive federal contract awards. NP is also recognized as a Woman-Owned Small Disadvantaged Business by the Small Business Administration.

# Woman Owned Small Business (WOSB)

The U.S. Small Business Administration (SBA) has issued the Final Rule to amend its regulations governing small business contracting procedures. The SBA has increased the emphasis and awareness of contracting mandates regarding the new 5% spend mandate for WOSB similar to those in place for 8a, SDV and HUB Zones businesses.

As a WOSB, woman owned office furniture manufacturer, we have a Packaged Office contract that includes many great manufacturing partners. We are also willing to team with other manufacturers to help support strong GSA Dealers and meet the needs of our customers. As a WOSB, NP is perfectly positioned with a strong Packaged Office contract and partners to capture this business.

For more information please visit NeutralPosture.com/WOSB

## Available on GSA

Products available on GSA as of October 2013. For the most current list of products available on GSA contact the Customer Service Department or visit NeutralPosture.com.

 1000 Series
 E·Series™

 2000 Series
 Embrace™

 5000 Series
 Embrace Ergo™

 6000 Series
 Embrace Guest™

 8000 Series
 Geo™

Adapta™ Graphite™

Big & Tall N·dure™

Balance™ NV™

Balance Ergo™ ONGO®

BFF® Right Chair®

Cozi® U4ia®

Dice™ XSM™ – Extra Small

# Not Available on GSA

Products not available on GSA as of October 2013:

AbChair® Connexion™ Arm P arm TheraGel™ Memory Foam

#### **GSA Overview**

# GSA Contract# GS-27F-0014Y

Schedule 71 - Furniture

SIN # 71 - 1 Packaged Offices
SIN # 711 - 18 Multipurpose Seating
SIN # 711 - 19 Stacking Chairs and Dollies
SIN # 711 - 95 Installation Services
SIN # 711 - 2 Work Surfaces, Work Stations,

Computer

**Furniture and Accessories** 

# **NAICS Codes**

337214 Office Furniture (except Wood)

Manufacturing

337211 Wood Office Furniture Manufacturing 337127 Institutional Furniture Manufacturing 423210 Furniture Merchant Wholesalers

NP products may be found on GSA Advantage, DOD eMall, and AF Advantage.

# **Upholstery Options**

# **Fabrics**

#### Grade C



Spacer 1,000,000+ double rubs

## **Grade 1**



Ace 1,000,000+ double rubs Not available on  $NV^{TM}$  (3) back



**Moda** 102,000 double rubs Momentum Textiles



**Tangent** 100,000 double rubs Momentum Textiles



Ratio 100,000 double rubs Momentum Textiles



**Axis** 90,000 double rubs Momentum Textiles



Fuse 100,000 double rubs Momentum Textiles

# **Grade 2**



**Intersect** 80,000 double rubs Momentum Textiles



**Jargon** 90,000 double rubs Momentum Textiles



**Knack** 100,000 double rubs Momentum Textiles



**Lineup 100,000 double rubs**Momentum Textiles

## **Grade 3**



**Messenger** 100,000+ double rubs CAL 133



Cloud 9<sup>™</sup> 335,000 double rubs Not available on Embrace<sup>™</sup>, Embrace Ergo<sup>™</sup>, Embrace Guest<sup>™</sup> or NV<sup>™</sup>



Revive™ 125,000 double rubs

Not available on Embrace™,

Embrace Ergo™, Embrace Guest™

or NV™



**Phoenix 250,000 double rubs** CAL 133

# Leathers

**Grade 2** – Faux Leather



**Canter 240,000 double rubs**Momentum Textiles

**Grade 5** – Leather



Natural 125,000 double rubs

Only available on Embrace™ and Embrace Ergo™ *Available in black only, leather vinyl combo*.

**Grade 5** – Premium Faux Leather



Ultraleather™ 400,000 double rubs

**Grade 6** – Premium Leather



Madras 335,000 double rubs

# **Leather Descriptions**

# Canter

High-quality, durable vinyl/faux leather

## Natura

Semi-aniline contract leather.

# Ultraleather™

Supple faux leather with an extremely smooth, hand natural feel

## Madras

Premium, semi-aniline hides with natural grain and a smooth hand, leather/vinyl combo





GSA

GREENGUARD

BIFMA e3/LEVEL

ISO 9001:2008 Approved

Made in the U.S.A.

NeutralPosture.com

3904 N. Texas Ave.

Bryan, TX 77803



979.778.0502



979.778.0408